

Contents lists available at ScienceDirect

# Safety and Health at Work

journal homepage: www.e-shaw.net



# Review Article

# Influencing Factors of High PTSD Among Medical Staff During COVID-19: Evidences From Both Meta-analysis and Subgroup Analysis



Guojia Qi<sup>1</sup>, Ping Yuan<sup>1</sup>, Miao Qi<sup>1</sup>, Xiuli Hu<sup>1</sup>, Shangpeng Shi<sup>3</sup>, Xiuquan Shi<sup>1,2,\*</sup>

- <sup>1</sup> Department of Epidemiology and Health Statistics, School of Public Health, Zunyi Medical University, Zunyi, Guizhou, China
- <sup>2</sup> Center for Injury Research and Policy & Center for Pediatric Trauma Research, The Research Institute at Nationwide Children's Hospital, The Ohio State University College of Medicine, Columbus, OH, USA
- <sup>3</sup> Department of Quality Management, The Third Affiliated Hospital of Zunyi Medical University (The First People's Hospital of Zunyi), Zunyi, Guizhou, China

#### ARTICLE INFO

Article history:
Received 27 March 2022
Received in revised form
11 June 2022
Accepted 16 June 2022
Available online 26 June 2022

Keywords: COVID-19 medical staff meta-analysis post-traumatic stress disorder

# ABSTRACT

Background: PTSD (Post-traumatic stress disorder, PTSD) had a great impact on health care workers during the COVID-19 (Corona Virus Disease 2019, COVID-19). Better knowledge of the prevalence of PTSD and its risk factors is a major public health problem. This study was conducted to assess the prevalence and important risk factors of PTSD among medical staff during the COVID-19.

Methods: The databases were searched for studies published during the COVID-19, and a PRISMA (preferred reporting items for systematic review and meta-analysis) compliant systematic review (PROSPERO-CRD 42021278970) was carried out to identify articles from multiple databases reporting the prevalence of PTSD outcomes among medical staff. Proportion random effect analysis,  $I^2$  statistic, quality assessment, subgroup analysis, and sensitivity analysis were carried out.

Results: A total of 28 cross-sectional studies and the PTSD results of doctors and nurses were summarized from 14 and 27 studies: the prevalences were 31% (95% CI [confidence interval, CI]: 21%–40%) and 38% (95% CI: 30%–45%) in doctors and nurses, respectively. The results also showed seven risks (p < 0.05): long working hours, isolation wards, COVID-19 symptoms, nurses, women, fear of infection, and pre-existing mental illness. Two factors were of borderline significance: higher professional titles and married.

*Conclusion:* Health care workers have a higher prevalence of PTSD during COVID-19. Health departments should provide targeted preventive measures for medical staff away from PTSD.

© 2022 Occupational Safety and Health Research Institute, Published by Elsevier Korea LLC. This is an open access article under the CC BY-NC-ND license (http://creativecommons.org/licenses/by-nc-nd/4.0/).

# 1. Introduction

With the pandemic of COVID-19 (Corona Virus Disease 2019, COVID-19), unprepared medical staff have to stick to the front line to fight against the disease epidemic. The extreme working environment and the large number of cases and death rates have resulted in a heavy burden on medical staff [1]; these will have a psychological impact on the medical staff, such as the lack of protective equipment, cooperation with new teams in a new environment, fear of being infected or infected patients or infecting their family members in the process of work, making difficult moral choices in priority care, and the sense of helplessness of losing social support in isolation space [2–6]. Some studies have

confirmed that during COVID-19, the prevalence of anxiety and depression among medical-related personnel was relatively high [7-9], and there was an urgent need to prevent and treat common psychological problems in this population. Moreover, existing studies have shown that this outbreak can cause the occurrence of PTSD [10-12].

Post-traumatic stress disorder (PTSD) refers to the emotions and thoughts that result from traumatic events or negative events that cause individual mental and physical pain and anxiety [13]. After receiving such a trauma, the traumatized person will show symptoms such as traumatic repetitive experience, emotional numbness, typical avoidance behavior, and increased alertness, which seriously affects the social function of the patient [14]. Some patients

Guojia Qi: https://orcid.org/0000-0002-1697-4390; Ping Yuan: https://orcid.org/0000-0001-5122-7940; Miao Qi: https://orcid.org/0000-0002-7593-4866; Xiuli Hu: https://orcid.org/0000-0002-9584-1800; Shangpeng Shi: https://orcid.org/0000-0001-9025-0086; Xiuquan Shi: https://orcid.org/0000-0001-7985-6757

<sup>\*</sup> Corresponding author. Department of Epidemiology and Health Statistics, School of Public Health, Zunyi Medical University, Zunyi 563006, Guizhou, China. E-mail address: xqshi@zmu.edu.cn (X. Shi).

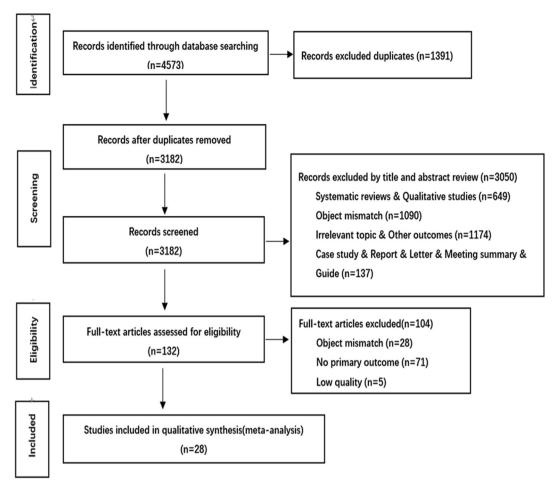


Fig. 1. PRISMA flowchart depicting the selection process of included studies.

also show abuse of addictive substances, aggressive behavior, self-harm, or suicidal behavior [15]. At the same time, depressive symptoms are also common accompanying symptoms in many PTSD patients.

Medical staff play an important role in the fight against the epidemic and face the virus, and medical and healthcare facilities are overwhelmed. Medical staff have exerted tremendous pressure to meet the needs of the people, which has caused adverse effects on mental health. The working environment and working conditions make them more susceptible to new coronary pneumonia and traumatic post-stress disorder [16–19]. Many factors can affect the psychological status of medical staff. Maintaining the mental state and medical conditions of medical staff who are responsible for the treatment of patients with coronavirus infection is essential to maintaining the quality of appropriate medical care services [20,21].

During the rapid transmission of COVID-19, scientific researchers have published a large number of relevant studies. Up to now, an urgent task is to obtain an overview of PTSD of medical workers around the world through the integration of these data and to understand and support the situation of PTSD of medical workers in a timely manner. The medical security service is very important, so the top priority is to solve the problem of PTSD prevalence among medical staff. In the previously published meta-analysis [22–25], the impact on the mental health of medical staff of different races during the COVID-19 pandemic was partly mentioned while not consistent. Some studies pointed out that the

distribution areas were different; races were different, the mode of education and income were different, the fear of infection and the lack of confidence in the vaccine were related to the changes in the mental state [26,27].

During the COVID-19 pandemic, though most medical students were systematically trained and normatively managed to reduce the high-risk factors of contact with COVID-19 patients, they were asked to keep far away from the front-line of COVID-19 defense as they were inexperienced and needed protection. Therefore, medical students were not included in this study. As there are various diagnostic methods for PTSD, this meta-analysis is to present the prevalence of PTSD among medical staff and the differences in the prevalence of PTSD between doctors and nurses in different races, and to explore the prevalence of different assessment tools and the risk factors that cause PTSD in medical staff.

#### 2. Method

The research protocol of this study has been registered with the International Prospective Register of Systematic Reviews (PROS-PERO) with the registration number CRD420278970.

# 2.1. Search process

Original articles were searched from English-language paperbased databases such as PubMed, Cochran, Web of Science, Scopus, and the Chinese paper-based databases, including CNKI(China

**Table 1** Characteristics of 28 included studies

Author & Year	Country	Design	Setting	Sample sizes	sizes	Assessment Instrument	Prevalence of PTSD	s of PTSD	Risk factors	Ouality Score
	'n	)		Nurse	Doctor		Nurse	Doctor		,
Amjed et al., 2021	Saudi Arabia	Cross-sectional study	Hospital	119	98	PCL-5	14.3%	17.4%	Hospital isolation, Current position necessitates contact with positive cases, Has a chronic disease	15
Asnakew et al., 2021	Ethiopia	Cross-sectional study	Eight Hospital	230	<b>F</b>	IES-R	59.1%	27.2%	Age, Sex, Marital status, Profession, Educational status, Having children, Personal protective equipment, Medical problems, Families with chronic illness, History of mental illness,t	16
Azoulay et al., 2021	France	Cross-sectional study	Hospital	412	175	HES-R	32.00%	21.70%	Resident or interns, fear of contracting COVID-19, considered a high-risk occupation, want to leave the intensive care unit	15
Bahadirli et al., 2021	Turkey	Cross-sectional study	Hospital	377	406	PCL-5	15.1%	22.9%	NA	16
Bai et al., 2021	China	Cross-sectional study	Three designated hospital for medical treatment in Wuhan	209	N A	IES-R	31.10%	Y V	Age, current position and physical condition	15
Chen et al., 2020	China	Cross-sectional study	Bishan District, Chongqing	109	NA	PCL-C	21.10%	N A	Marital status, length of service, system support and humanistic care	15
Conti et al., 2021	Italy	Cross-sectional study	All Italian regions	395	224	IES-R	61.10%	50.50%	Mental status, work exhaustion, workload, work environment	17
Fan et al., 2020	China	Cross-sectional study	People's Hospital of Wuhan University	243	N A	PCL-C	13.99%	Y V	Job position, number of children and coping style	16
Gu et al., 2020	China	Cross-sectional study	Fangcang shelter hospitals	410	112	IES-R	80.50%	57.20%	Nurses and participants with senior technical title	15
Guo et al., 2021	China	Cross-sectional study	Hospital in Hubei Province	554	202	PCL-C	11.00%	13.00%	educational level	19
Havaei et al., 2021	Canadian	Cross-sectional study	One Canadian province	3676	NA	PTSS-14	47.00%	NA	Work environment	15
Heesakkers et al., 2021	Netherlands	Cross-sectional study	Dutch association for ICU nurses	726	NA VA	IES-R	26.00%	NA	NA	15
Hu et al., 2020	China	Cross-sectional study	Third class hospital	749	NA	IES-R	44.86%	NA	Negative news, manager SARS	15

(continued on next page)

 Table 1 (continued)

· ·	Quainty score	15	16	15	16	17	51	15	15	16	15
	KISK IACTOFS	Female, work more than 20 years, nurse, pre-existing psychological problems, fear of contracting COVID-	Mental status, emergency work experience, having symptoms	Suspected ward, married	Working hours, external assistance, education	Mental status, emergency work experience, workload, work	Age, professional title, whether there are children, whether protective materials are sufficient and whether relevant information can be obtained	Exposed duration in the pandemic, obtain information, panic intensity, marital status	Lack of professional training	Age, have kids, working period, Isolation ward, ICU, workload, knowing infectious diseases, suspected COVID-19 Symptoms	Female, Age, Race, Health care personnel category, Home cohabitants, Community COVID- 19 cumulative incidence, COVID-19
COLLA	Nurse Doctor	42.60%	NA	Z Y	Z V	V V	₹ Z	22.30%	NA	A N	% %
-	Nurse	64.80%	73.61%	61.80%	50.73%	33.26%	45.21%	NA A	39.88%	63.30%	23%
	Assessment instrument	IES-R	IES-R	PCL-5	PCL-C	IES-R	IES-R	PCL-5	IES-R	IES-R	PCL-5
	sample sizes urse Doctor	169	NA	Y Y	Y X	NA V	e Z	1300	NA	NA	638
C	Nurse	514	72	356	205	068	584	Y Y	173	300	410
	setung	Verona University Hospital	Union Hospital Affiliated to Tongji Medical College of Huazhong University	First Affiliated Hospital of Bengbu Medical College	Wuhan ang foreign aid	Liaoning Province Hospital	Shanghai Pudong New Area People's Hospital	American College of Emergency Physicians	Crema hospital	NDIU ward	hospitals
	Design	Cross-sectional study	Cross-sectional study	Cross-sectional study	Cross-sectional study	Cross-sectional study	Cross-sectional study	Cross-sectional study	Cross-sectional study	Cross-sectional study	Cross-sectional study
,	Country	Italy	China	China	China	China	China	ns	Italy	Korea	NS
	Author & Year	Lasalvia et al., 2020	Len et al., 2020	Li et al., 2020	Li et al., 2020	Li et al., 2021	Liu et al., 2020	Marco et al., 2020	Marcomini et al., 2021	Moon et al., 2021	Robert et al., 2021

15	16	16	15	19
Female, married, nurse, intermediate title, front, lack of training, lack of confidence	Age, position and health status	Female, pre-existing psychological problems, having a physical illness, inpatient ward, increase working hours, COVID-19 hospitalization	High panic, insomnia, married	COVID-19 negative test of family members, social support
%06'9	0.35%	13.30%	NA	23.70%
10.90%	13.99%	29.20%	39.10%	13.20%
IES-R	PCL-C	IES-R	PCL-5	PCL-C
563	25	460	NA	174
1334	261	776	1728	468
Wuhan fever clinic	Many hospitals in Anhui Province	all hospital HCW in the West Midlands	Nationwide	Wuhan Central Hospital
Cross-sectional study	Cross-sectional study	Cross-sectional study	Cross-sectional study	Cross-sectional study
China	China	Ä	China	China
Wang et al., 2020	Wang et al., 2021	Wanigasooriya et al., 2020	Xia et al., 2021	Zhang et al., 2020

national knowledge infrastructure), VIP(Weipu), and WanFang. Effective search terms were extracted from relevant articles and medical subject words (MeSH) and combined them to use with keywords. The search terms include: Medical staff, Health care worker, Nurse, Doctor, Novel coronavirus pneumonia, COVID-19, Post-traumatic stress disorder, Mental disorders, PTSD, and using full-text search methods perform a search.

# 2.2. Inclusion and exclusion criteria

Inclusion criteria: (1) Reported the prevalence and/or risk factors of PTSD among doctors and/or nurses in many countries; (2) Used validated tools to evaluate doctors or nurses; (3) Can obtain sample size and prevalence.

Exclusion criteria: (1) Provide comprehensive prevalence other than medical staff; (2) Duplicate literature; (3) Low-quality literature with a score below 14; (4) Qualitative research, systematic review, case analysis, news reports, letters et al.

# 2.3. Quality evaluation and data extraction

Two members independently conducted literature reading and data extraction according to the literature inclusion and exclusion criteria. If there were differences, they were resolved through consultation with a third researcher. A self-designed data extraction table was used to extract from the included studies: first author, publication year, country, design type, research location, survey tool, sample size and prevalence of doctors and (or) nurses, and risk factors. The quality of the included studies was evaluated using the JBI scale [28,29], which consists of 10 questions. If the score is greater than 70% of the total score of 20, it can be considered that the risk of bias is low.

# 2.4. Statistical analysis

This meta-analysis was performed using Stata 14.0 software, and Q test was used for heterogeneity test. If  $p \geq 0.10$  and  $l^2 \leq 50\%$ , the fixed effects model was used. Otherwise, the random-effects model was used. This study also used sensitivity analysis and subgroup analysis to assess the source of heterogeneity. The Egger test was used to evaluate the publication bias, and the difference was statistically significant with p < 0.05.

#### 3. Results

# 3.1. Research characteristics and quality evaluation

A total of 4,573 articles were retrieved from the English and Chinese databases. First, 1,391 duplicate articles were excluded. Then, 3,050 articles were excluded based on titles and abstracts. After screening the full text of the remaining 132 articles, the research subjects did not meet the requirements, the sample size of doctors or nurses and the prevalence of PTSD have not been obtained, and the low quality of the literature excluded 104 articles. Finally, a total of 28 full-text articles that met the inclusion and exclusion criteria were included (Fig. 1).

Table 1 shows the basic characteristics of the included studies. These articles published reports on the prevalence of doctors and nurses of different races (Asian, Caucasian). Fourteen studies could obtain doctors' PTSD prevalence and sample size, 27 items the prevalence and sample size of nurses' PTSD could be obtained in the research; five studies [30–34] used offline self-filled questionnaires to conduct surveys, and the remaining 23 studies [14,10–12,35–53] were investigated online through the Internet. All studies were cross-sectional studies. The total sample size was

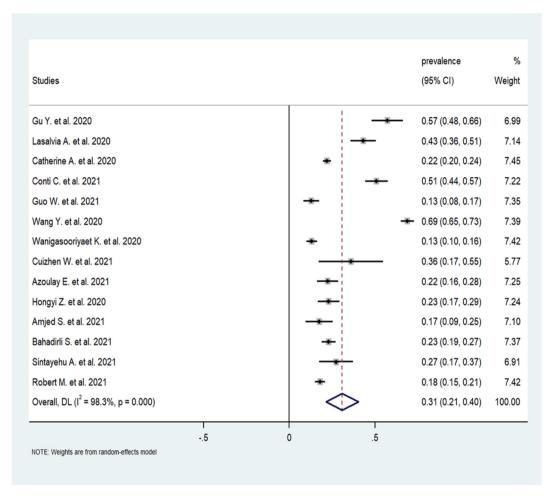


Fig. 2. Pooled prevalence of PTSD among doctors.

20,891 people. Doctors and nurses accounted for 22.07% and 77.93%, respectively, and there are 15 studies related to Asians and 13 studies related to Caucasians.

Moreover, all studies have used validated scales with specific cut-off values, such as the Event Impact Scale (IES-R), Post-traumatic Stress Disorder Screening Scale (PCL-C), list of post-traumatic stress symptoms (PTSS-14), 5th edition of the Post-traumatic Stress Disorder Screening Scale (PCL-5). The quality of each study was evaluated according to the JBI scale. After excluded lower-quality studies, the quality score ranged from 15 to 19, and 28 studies were finally included.

# 3.2. Meta-analysis of the prevalence of PTSD

This study used the random-effects model. Fourteen 14 studies evaluated the prevalence of PTSD among doctors, and the overall combined prevalence of PTSD was 31% (95% CI: 21%-40%), which was significantly heterogeneous (Q=753.01, df = 13) (Fig. 2). Common study of 27 items evaluated the prevalence of PTSD among nurses, and the overall combined prevalence of PTSD was 38% (95% CI: 30%-45%), which was significantly heterogeneous (Q=3179.59, df = 26) (Fig. 3).

# 3.3. Subgroup analysis

Doctors and nurses conducted subgroup analysis, respectively. Doctors (Asian: 44%, Caucasian: 26%) have different prevalence

rates among different races, and nurses (Asian: 35%, Caucasian: 40%) also have different prevalence rates among different races. In the subgroup analysis of evaluation tools, the prevalence rates of the three evaluation tools were significantly different ( $\chi^2 = 451.52$ , p < 0.01). Studies involving prevalence in China include 15 studies (Table 2).

# 3.4. Risk factors for PTSD

The included studies involve a large number of relevant risk factors. If there were extra or equal to two studies involving the same risk factor and the odds ratio (OR) value and 95% confidence interval were provided, this factor would be extracted. The results mentioned nine factors: long working hours, isolation wards, COVID-19 symptoms, nurses, higher professional titles, married, women, fear of infection, and pre-existing mental illness (Table 3). After the summary of OR value, a total of seven factors were statistically significant and two factors approached significance. Among seven risk factors: long working hours (1.43, 95% CI: 1.23-1.67), isolation ward (1.56, 95% CI: 1.25–1.94), women (1.65, 95% CI: 1.40–1.94) and pre-existing mental illness (2.19, 95% CI: 1.83–2.62) adopted the fixed-effects model; COVID-19 symptoms (2.38, 95%: 1.09-5.22), nurses (1.74, 95% CI: 1.05-2.89), fear of infection (2.00, 95% CI: 1.15–3.48) adopted the random-effects model. Two factors: higher professional titles (2.24, 95% CI: 0.90–5.56, p = 0.08) and married (3.35, 95% CI: 0.87–12.79, p = 0.08) were of borderline significance, which adopted the random-effects model. Suffering

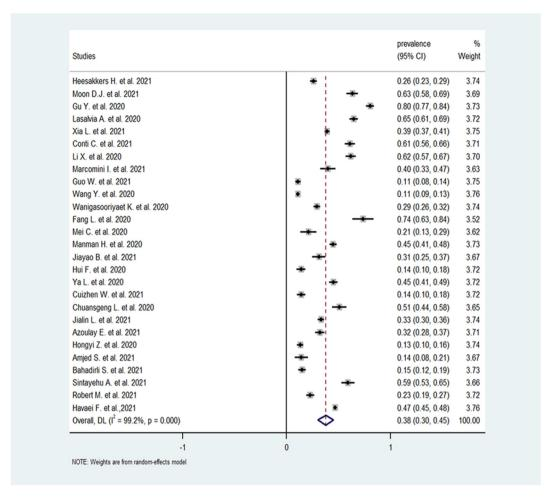


Fig. 3. Pooled prevalence of PTSD among nurses.

from COVID-19 symptoms was ranked the top risk factor, and working long hours was the weakest risk factor among the significant factors.

# 3.5. Publication bias and sensitivity analysis

An Egger's publication bias plots [54]were carried out to detect the presence of publication bias. Egger's results showed that publication bias was nonsignificant for doctors and nurses' PTSD: doctors (t = 1.00, p = 0.339), nurses (t = 1.34, p = 0.194), indicating that there was nonsignificant publication bias. According to the

results of sensitivity analysis, none of the studies of doctors and nurses had a significant impact on the combined overall prevalence of doctors and nurses.

# 4. Discussion

# 4.1. The reason for the high prevalence of PTSD

This meta-analysis separately assessed the prevalence of PTSD among doctors and nurses during the pandemic period of COVID-19. Compared with the general population, the symptoms of

**Table 2**Pooled prevalence of various subgroup categories of PTSD among medical staff

Variable	Do	ctor	Nu	irse	IES-R	PCL-5	PCL-C	
	Asian	Caucasian	Asian	Caucasian				
No. of studies	4	10	15	12	15	6	6	
No. of participants	3,055	4,611	9,862	12,604	9,554	5,420	2,241	
No. of positive cases	1,020	1,343	3,704	4,391	3,765	1,573	396	
$X^2(P)$	15.65 (<0.01)		17.76 (<0.01)		451.52 (<0.01)			
Prevalence (95%CI)	0.44 (0.10,0.78)	0.26 (0.20,0.31)	0.37 (0.30,0.45)	0.34 (0.24,0.45)	0.46 (0.35,0.58)	0.31 (0.16,0.46)	0.20 (0.12,0.28)	
Heterogeneity								
$I^2(\%)$	99.1	93.9	99.3	98.7	99.3	98.7	95.8	
P	< 0.01	< 0.01	< 0.01	< 0.01	< 0.01	< 0.01	< 0.01	
Q	342.06	142.27	2070.40	741.81	1966.97	303.47	117.75	

**Table 3**Meta-analysis of risk factors for PTSD among medical staff

Risk factors	Mentioned articles	OR (95% CI)	Model	р	Heterog	eneity
					р	I <sup>2</sup> (%)
Long working hours	3	1.43 (1.23-1.67)	fixed	< 0.01	0.17	43
Isolation wards	3	1.56 (1.25-1.94)	fixed	< 0.01	0.256	26
COVID-19 symptoms	2	2.38 (1.09-5.22)	random	0.03	0.04	77.6
Nurses	3	1.74 (1.05-2.89)	random	< 0.01	< 0.01	85.6
Higher professional titles	2	2.24 (0.90-5.56)	random	0.08	< 0.01	85.8
Women	3	1.65 (1.40-1.94)	fixed	< 0.01	< 0.01	0.95
Fear of infection	4	2.00 (1.15-3.48)	random	0.01	< 0.01	97.5
Pre-existing mental illness	2	2.19 (1.83-2.62)	fixed	< 0.01	0.22	34.1
Married	3	3.35 (0.87-12.79)	random	0.08	< 0.01	95.3

PTSD in medical staff are similar to them, but there is a higher prevalence [55,56]. We must point out that the inclusion criteria of this study are different from those of published studies. This study was included in the COVID-19, published in Chinese and English, and contains the prevalence of PTSD among doctors or nurses. The date, demographic characteristics, and countries of the study can overlap. The researchers are not limited to front-line personnel or nonisolation ward staff [55,56].

Medical staff have a higher educational background and have mastered a lot of medical knowledge. They are more able to self-regulate their psychological impact and avoid the occurrence of PTSD. Therefore, it may underestimate the prevalence in this study. Medical staff have always been on the front line of the fight against the epidemic and are close to patients. Since the outbreak of COVID-19, the high mortality and sequelae have had a huge impact on the psychology of medical staff [1]. In the studies of Ali Sahebi and Beatriz Olaya et al, the prevalence of anxiety, depression, and insomnia was higher among medical staff [8,9,57,58], and these diseases might be affected by psychological factors, which corresponds to the higher prevalence of PTSD in this study.

# 4.2. Both races and diagnostic criteria affect PTSD prevalence

In the subgroup analysis, we found that there were significant differences in the prevalence of PTSD among medical staff of different races. Just like a study in the Middle East, the weakness of primary health care, inadequate social safety nets, inadequate institutions and governance systems, and economic depression would all have an impact on the psychology of medical staff [59]. According to COVID-19, there were differences in the time spent on mental health between different races [27]. The severity of COVID-19 in one region was different from that in another, which led to the difference in psychological pressure caused by the number of cases and deaths. In the vaccine era, there were differences in vaccine hesitation and doctor-patient communication among different people when patients chose to be vaccinated [26]. The direct contact between medical staff and patients also caused varying degrees of psychological pressure on the medical staff.

In another subgroup analysis, the diagnostic criteria of PCL-C, PCL-5, and IES-R were different, and there were significant differences in the reported prevalence of PTSD using different evaluation tools. The prevalence of PTSD among doctors and nurses in China was 26% (95% CI: 12%—40%), 36% (95%: 25%—47%). The prevalence of PTSD of Chinese medical staff was slightly lower than the total prevalence rate, which might be due to different prevention and control policies. Strict prevention and control measures had brought the epidemic under control and alleviated the pressure on medical staff facing the epidemic.

#### 4.3. The risk factors of PTSD among medical staff

Medical staff spend a longer time in the ward, wear protective equipment for a long time, and more times a day. Studies have shown that wearing protective equipment for a long time might lead to increased mental stress on medical staff [60,61]. Long working hours, high work pressure, and irregular diets gradually broke down the health of medical staff, which increased the risk of post-traumatic stress disorder. The study found that the work department was related to the risk of PTSD, and the medical staff working in the isolated departments were at higher risk of PTSD [30,39,42]. In the isolation unit, the medical staff directly contacted the patient and wore protective clothing for a long time, and the risk of infection and psychological burden were relatively high.

Nurses have closer contact with patients than other medical staff, and the risk of infection is high. Providing patients with direct care made them more susceptible to emotions related to pain and fear of death [62,63]. The head nurse is expected to have a relatively poor experience in participating in the decision-making process in the ward, and it might also cause the nurse to revert a passive role, reduce self-efficacy, and increase the sense of worry [64]. Women were more sensitive and had a weaker psychological endurance in the face of emergencies. Previous studies have shown that women are more likely to suffer from PTSD [65]. Generally, women account for a larger proportion of nursing staff. The more patients nurses care for, the greater the pressure on nurses.

Since the outbreak of COVID-19, some medical staff have even died from this epidemic. The high-risk working environment had greatly stimulated the psychology of medical staff, which made medical staff afraid of contracting the new coronavirus [14,37,43]. When the corresponding symptoms of new coronary pneumonia appear, medical staff will suspect whether they are infected with the new coronavirus [42,43]. Moreover, medical staff with previous psychological problems were particularly vulnerable to the adverse psychological effects of the COVID-19 [37,42].

With the pandemic of the COVID-19, medical staff with higher professional titles need to take on more responsibilities, not only to actively deploy work, but also to ensure the safety of medical staff. They must take the lead and go to the front line, and the risk of exposure of front-line personnel is high. Working in a high-pressure environment for a long time, lacking sleep, and facing a higher infection rate and death risk of COVID-19, made medical staff with higher professional titles more likely to develop PTSD [11,41]. In this study, marriage was also a potential risk factor for PTSD [41,43]. Compared with medical staff who are single, they are more worried about their own infection and their families getting infected, and they have more burden of taking care of family members.

The high-risk working environment causes great psychological stimulation to medical staff [17–19], which could easily induce PTSD. Thus, a high pooled prevalence was obtained in this study. Studies had shown that the psychological problems of medical workers had an impact on work efficiency [6,20,21]. At present, many institutions have taken measures to address the mental health of medical personnel in this epidemic, such as telephone and online consultation, psychological support programs, activities, and assistance of mental health professionals [66,67].

#### 4.4. Limitation

This study also has certain limitations. The heterogeneity was high, and this may be the reason that disproportionate spread of COVID-19, differences between diagnostic scales and characteristics of the research objects in many studies are inconsistent. The specific departments of doctors and nurses (even the administrative staff and technical staff) were not distinguished and analyzed. The influence of family factors of medical staff (such as whether they are the only child, the number of their children, etc.) on PTSD was also not analyzed. Moreover, this study only extracted and discussed the risk factors, not the protective factors.

#### 5. Conclusion

During COVID-19, medical staff had a higher prevalence of PTSD. Thus, we should advocate the health care sector to fully consider the needs of medical staff, provide sufficient rest time for medical staff, improve the working environment, regularly screen mental health problems, and pay attention to physical symptoms. Give more care to nurses and ensure the safety of family members of medical staff, so that medical staff can reduce their worries and concentrate on their work.

#### **Conflicts of interest**

The authors disclose there are no conflicts of interest in this work.

# **Author contributions**

Conceived and designed the study: G.Q. and X.S. Data collection and data clean-up: P.Y., M.Q., X.H. Analyzed the data: G.Q. Wrote the first draft: G.Q. Made revisions: S.S., X.S.

# Acknowledgments

We thank the multiple databases for providing many data to our study. This work was supported by the National Natural Science Foundation of China (Grant No. 82060602, Pl: Xiuquan Shi); the Science and Technology Support Program of Guizhou province (Grant No. Qiankehe Zhicheng [2020]4Y171; Pl: Xiuquan Shi); and the Science and Technology Support Program of Zunyi City (HZ [2020]5; Pl: Shangpeng Shi). The funders had no role in the study design, data collection and analysis, decision to publish, or preparation of the manuscript.

# References

- [1] World Health Organization. Weekly operational update 30 September; 2021 [cited 2021 sept. 30]. Available from: https://www.who.int/publications/m/
- [2] Civantos AM, Byrnes Y, Chang C, Prasad A, Chorath K, Poonia SK, Jenks CM, Bur AM, Thakkar P, Graboyes EM, Seth R, Trosman S, Wong A, Laitman BM, Harris BN, Shah J, Stubbs V, Choby G, Long Q, Rassekh CH, Thaler E, Rajasekaran K. Mental health among otolaryngology resident and attending

- physicians during the COVID-19 pandemic: national study. Head Neck 2020;42:1597–609.
- [3] Evanoff BA, Strickland JR, Dale AM, Hayibor L, Page E, Duncan JG, Kannampallil T, Gray DL. Work-related and personal factors associated with mental well-being during the COVID-19 response: survey of health care and other workers. | Med Internet Res 2020;22:e21366.
- [4] Kang L, Ma S, Chen M, Yang J, Wang Y, Li R, Yao L, Bai H, Cai Z, Xiang Yang B, Hu S, Zhang K, Wang G, Ma C, Liu Z. Impact on mental health and perceptions of psychological care among medical and nursing staff in Wuhan during the 2019 novel coronavirus disease outbreak: a cross-sectional study. Brain Behav Immun 2020;87:11—7.
- [5] Liu CY, Yang YZ, Zhang XM, Xu X, Dou QL, Zhang WW, Cheng ASK. The prevalence and influencing factors in anxiety in medical workers fighting COVID-19 in China: a cross-sectional survey. Epidemiol Infect 2020;148:e98.
- [6] Abdulbari DB, Ventriglio A, ventriglio Antonio. Mental health and quality of life of frontline health care workers after one year of COVID-19 pandemic. Public Health Manage 2021;26:6–11.
- [7] Lasheras I, Gracia-García P, Lipnicki DM, Bueno-Notivol J, López-Antón R, de la Cámara C, Lobo A, Santabárbara J. Prevalence of anxiety in medical students during the COVID-19 pandemic: a rapid systematic review with meta-analysis. Int J Environ Res Public Health 2020;18:6603.
- [8] Olaya B, Pérez-Moreno M, Bueno-Notivol J, Gracia-García P, Lasheras I, Santabárbara J. Prevalence of depression among healthcare workers during the COVID-19 outbreak: a systematic review and meta-analysis. J Clin Med 2021:15:3406.
- [9] Santabárbara J, Bueno-Notivol J, Lipnicki DM, Olaya B, Pérez-Moreno M, Gracia-García P, Idoiaga-Mondragon N, Ozamiz-Etxebarria N. Prevalence of anxiety in health care professionals during the COVID-19 pandemic: a rapid systematic review (on published articles in Medline) with meta-analysis. Prog Neuro-Psychopharmacology Biol Psychiatry 2021;107:110244.
- [10] Shalev A, Liberzon I, Marmar C. Post-traumatic stress disorder. N Engl J Med 2017;376;2459–69.
- [11] Azoulay E, Pochard F, Reignier J, Argaud L, Bruneel F, Courbon P, Cariou A, Klouche K, Labbé V, Barbier F, Guitton C, Demoule A, Kouatchet A, Guisset O, Jourdain M, Papazian L, Van Der Meersch G, Reuter D, Souppart V, Resche-Rigon M, Darmon M. Symptoms of mental health disorders in critical care physicians facing the second COVID-19 wave: a cross-sectional study. Chest 2021:160:944–55.
- [12] Jakšić N, Brajković L, Ivezić E, Topić R, Jakovljević M. The role of personality traits in posttraumatic stress disorder (PTSD). Psychiatr Danub 2012;24:256– 66.
- [13] Conti C, Fontanesi L, Lanzara R, Rosa I, Doyle RL, Porcelli P. Burnout status of Italian healthcare workers during the first COVID-19 pandemic peak period. Healthcare (Basel) 2021;9:510.
- [14] Gu Y, Zhu Y, Xu G. Factors associated with mental health outcomes among health care workers in the Fangcang shelter hospital in China. Int J Soc Psychiatry 2020:20764020975805.
- [15] Guo WP, Min Q, Gu WW, Yu L, Xiao X, Yi WB, Li HL, Huang B, Li JL, Dai YJ, Xia J, Liu J, Li B, Zhou BH, Li M, Xu HX, Wang XB, Shi WY. Prevalence of mental health problems in frontline healthcare workers after the first outbreak of COVID-19 in China: a cross-sectional study. Health Qual Life Outcome 2021;19:103.
- [16] Mattila E, Peltokoski J, Neva MH, Kaunonen M, Helminen M, Parkkila AK. COVID-19: anxiety among hospital staff and associated factors. Ann Med 2021;53:237–46.
- [17] Zhang C, Yang L, Liu S, Ma S, Wang Y, Cai Z, Du H, Li R, Kang L, Su M, Zhang J, Liu Z, Zhang B. Survey of insomnia and related social psychological factors among medical staff involved in the 2019 novel coronavirus disease outbreak. Front Psychiatry 2020;11:306.
- [18] Zhang Y, Xie S, Wang P, Wang G, Zhang L, Cao X, Wu W, Bian Y, Huang F, Luo N, Luo M, Xiao Q. Factors influencing mental health of medical workers during the COVID-19 outbreak. Front Public Health 2020;8:491.
- [19] Zhou C, Shi L, Gao L, Liu W, Chen Z, Tong X, Xu W, Peng B, Zhao Y, Fan L. Determinate factors of mental health status in Chinese medical staff: a cross-sectional study. Medicine (Baltimore) 2018;97:e0113.
- [20] Kim MS, Kim T, Lee D, Yook JH, Hong YC, Lee SY, Yoon JH, Kang MY. Mental disorders among workers in the healthcare industry: 2014 national health insurance data. Ann Occup Environ Med 2018;30:31.
- [21] Tawfik DS, Scheid A, Profit J, Shanafelt T, Trockel M, Adair KC, Sexton JB, loannidis JPA. Evidence relating health care provider burnout and quality of care: a systematic review and meta-analysis. Ann Intern Med 2019;171:555— 67.
- [22] Aymerich C. COVID-19 pandemic effects on health worker's mental health: systematic review and meta-analysis. Eur Psychiatry 2022;65:e10.
- [23] Yunitri N. Global prevalence and associated risk factors of posttraumatic stress disorder during COVID-19 pandemic: a meta-analysis. Int J Nurs Stud 2022;126:104136.
- [24] Li Y. Prevalence of depression, anxiety and post-traumatic stress disorder in health care workers during the COVID-19 pandemic: a systematic review and meta-analysis. PLoS One 2021;16:e0246454.
- [25] Sahebi A. The prevalence of post-traumatic stress disorder among health care workers during the COVID-19 pandemic: an umbrella review and metaanalysis. Front Psychiatry 2021;12:764738.
- [26] Willis DE. COVID-19 vaccine hesitancy: race/ethnicity, trust, and fear. Clin Transl Sci 2021;14:2200–7.

- [27] Foo PK. Patient and physician race and the allocation of time and patient engagement efforts to mental health discussions in primary care: an observational study of audiorecorded periodic health examinations. J Ambul Care Manage 2017;40:246–56.
- [28] Parola V, Coelho A, Cardoso D, Sandgren A, Apóstolo J. Prevalence of burnout in health professionals working in palliative care: a systematic review. JBI Database Syst Rev Implement Rep 2017;15:1905—33.
- [29] Zeng X, Zhang Y, Kwong JS, Zhang C, Li S, Sun F, Niu Y, Du L. The methodological quality assessment tools for preclinical and clinical studies, systematic review and meta-analysis, and clinical practice guideline: a systematic review. I Evid Based Med 2015:8:2–10.
- [30] Moon DJ, Han MA, Park J, Ryu SY. Post-traumatic stress and related factors among hospital nurses during the COVID-19 outbreak in korea. Psychiatr Q 2021:1–11.
- [31] Marcomini I, Agus C, Milani L, e Sfogliarini R, Bona A, Castagna M. COVID-19 and post-traumatic stress disorder among nurses: a descriptive cross-sectional study in a COVID hospital. Med Lav 2021;112:241–9.
- [32] Fang L. Correlation analysis of anxiety, depression and post-traumatic stress disorder among first-line nurses fighting New Coronavirus pneumonia. J Clin Nurs 2020;19:14–7 [in chinese].
- [33] Manman H, Ying Z, Congyan Y. Study on the influencing factors of post-traumatic stress disorder for nurses during COVID-19 epidemic. J Gannan Med Univ 2020;40:1107–11 [in chinese].
- [34] Asnakew S. Prevalence of post-traumatic stress disorder on health professionals in the era of COVID-19 pandemic, Northwest Ethiopia, 2020: a multi-centered cross-sectional study. Plos One 2021;16.
- [35] Havaei F, Ma A, Staempfli S, MacPhee M. Nurses' workplace conditions impacting their mental health during COVID-19: a cross-sectional survey study. Healthcare (Basel) 2021;9.
- [36] Heesakkers H, Zegers M, van Mol MMC, van den Boogaard M. The impact of the first COVID-19 surge on the mental well-being of ICU nurses: a nation-wide survey study. Intensive Crit Care Nurs 2021;65:1030–4.
- [37] Lasalvia A, Bonetto C, Porru S, Carta A, Tardivo S, Bovo C, Ruggeri M, Amaddeo F. Psychological impact of COVID-19 pandemic on healthcare workers in a highly burdened area of north-east Italy. Epidemiol Psychiatr Sci 2020;30:e1.
- [38] Li J, Zhou Y, Xu X, Peng Y, Liu Y. COVID-19 negatively impacts on psychological and somatic status in frontline nurses. J Affect Disord 2021;294: 279–85
- [39] Li X, Hou Y, Xu X. Factors associated with the psychological well-being among front-line nurses exposed to COVID-2019 in China: a predictive study. J Nurs Manag 2021;29:240–9.
- [40] Marco CA, Larkin GL, Feeser VR, Marco CA, Larkin GL, Feeser VR, Monti JE, Vearrier L., ACEP Ethics Committee. Post-traumatic stress and stress disorders during the COVID pandemic: survey of emergency physicians 2020. J Am Coll Emerg Physicians Open 2020;6:1594–601.
- [41] Wang Y, Ma S, Yang C, Cai Z, Hu S, Zhang B, Tang S, Bai H, Guo X, Wu J, Du H, Kang L, Tan H, Li R, Yao L, Wang G, Liu Z. Acute psychological effects of Coronavirus Disease 2019 outbreak among healthcare workers in China: a cross-sectional study. Transl Psychiatry 2020;10:348.
- [42] Wanigasooriya K, Palimar P, Naumann DN, Ismail K, Fellows JL, Logan P, Thompson CV, Bermingham H, Beggs AD, Ismail T. Mental health symptoms in a cohort of hospital healthcare workers following the first peak of the COVID-19 pandemic in the UK. BJPsych Open 2020;7(1):e24.
- [43] Xia I, Yan Y, Wu D. Protective predictors associated with posttraumatic stress and psychological distress in Chinese nurses during the outbreak of COVID-19. Front Psychol 2021;12:684222.
- [44] Zhang H, Zhan P, Fang Y, Wang F. Posttraumatic stress disorder symptoms in healthcare workers after the peak of the COVID-19 outbreak: a survey of a large tertiary care hospital in Wuhan. Psychiatry Res 2020;294:1135–41.
- [45] Jiayao B, Ling L, Xia L. Post-traumatic stress disorder and its influencing factors among nurses in Wuhan city during the period of New Coronavirus pneumonia prevention and control. Mod Nurse 2021;28:18–22 [in chinese].
- [46] Mei C, Faguo L, Guangbi L. Investigation and study on mental status among first line nurses against new type coronavirus pneumonia epidemic under systematic support. J Mod Med Health 2020;36:2671–4 [in chinese].

- [47] Hui F, Xianghong F. Post-traumatic stress disorder in nursing staff during a COVID-19 outbreak. J Nurs Sci 2020;35:84–6 [in chinese].
- [48] Chuansgeng L, Yuanyuan M, Jing c. Investigation and analysis of post-traumatic stress disorder among first-line nursing staff in New Coronavirus. | Nurses Train 2020;35:615—8 [in chinese].
- [49] Yalan L, Ping J, Yinghua C. Investigation on psychological stress of nursing staff during COVID-19 and related factors. Nurs Integrated Traditional Chin West Med 2020;6:179–83 [in chinese].
- [50] Cuizhen W, Yan L, Mingfeng T. Investigation of psychological stress among medical staff for hemodialysis in the epidemic context of COVID-19. J Youjiang Med Univ Nationalit 2021:43:108–12 [in chinese].
- [51] Alshehri AS, Alghamdi AH. Post-traumatic stress disorder among healthcare workers diagnosed with COVID-19 in Jeddah, Kingdom of Saudi Arabia, 2020 to 2021. Cureus 2021:13:e17371.
- [52] Bahadirli S. Post-traumatic stress disorder in healthcare workers of emergency departments during the pandemic: a cross-sectional study. Am J Emerg Med 2021:50:251–5.
- [53] Rodriguez RM. Symptoms of anxiety, burnout, and PTSD and the mitigation effect of serologic testing in emergency department personnel during the COVID-19 pandemic. Ann Emerg Med 2021;78:35–43.
- [54] Egger M, Davey Smith G, Schneider M, Minder C. Bias in meta-analysis detected by a simple, graphical test. Bmj 1997;315:629–34.
- [55] Cénat JM, Blais-Rochette C, Kokou-Kpolou CK, Noorishad PG, Mukunzi JN, McIntee SE, Dalexis RD, Goulet MA, Labelle PR. Prevalence of symptoms of depression, anxiety, insomnia, posttraumatic stress disorder, and psychological distress among populations affected by the COVID-19 pandemic: a systematic review and meta-analysis. Psychiatry Res 2021:295:113599.
- [56] Cooke JE, Eirich R, Racine N, Madigan S. Prevalence of posttraumatic and general psychological stress during COVID-19: a rapid review and meta-analysis. Psychiatry Res 2020;292:1133–47.
- [57] Sahebi A, Nejati-Zarnaqi B, Moayedi S, Yousefi K, Torres M, Golitaleb M. The prevalence of anxiety and depression among healthcare workers during the COVID-19 pandemic: an umbrella review of meta-analyses. Prog Neuropsychopharmacol Biol Psychiatry 2021;107:110247.
- [58] Sahebi A, Abdi K, Moayedi S, Torres M, Golitaleb M. The prevalence of insomnia among health care workers amid the COVID-19 pandemic: an umbrella review of meta-analyses. J Psychosom Res 2021;149:110597.
- [59] Nations U. The impact of COVID-19 on the Arab region an opportunity to build back better; 2020 [cited 2021 step. 30]. Available from: https://apps.who.int/ gb/ebwha/pdf\_files/EBSS5/EBSS5\_2-ch.pdf.
- [60] Lim EC, Seet RC, Lee KH, Wilder-Smith EP, Chuah BY, Ong BK. Headaches and the N95 face-mask amongst healthcare providers. Acta Neurol Scand 2006:113:199–202.
- [61] Ong JJY, Chan ACY, Teoh HL, Chan YC, Sharma VK. Headache related to PPE use during the COVID-19 pandemic. Curr Pain Headache Rep 2021;25:53.
- [62] Robert R, Kentish-Barnes N, Boyer A, Laurent A, Azoulay E, Reignier J. Ethical dilemmas due to the Covid-19 pandemic. Ann Intensive Care 2020;10:84.
- [63] Williamson V, Murphy D, Greenberg N. COVID-19 and experiences of moral injury in front-line key workers. Occup Med (Lond) 2020;70:317—9.
- [64] Karanikola MN, Albarran JW, Giannakopoulou M, Kalafati M, Mpouzika M, Tsiaousis GZ, Papathanassoglou ED. Moral distress, autonomy and nursephysician collaboration among intensive care unit nurses in Italy. J Nurs Manag 2014;22:472–84.
- [65] Christiansen DM, Berke ET. Gender- and sex-based contributors to sex differences in PTSD. Curr Psychiatry Rep 2020;22:19.
- [66] Geoffroy PA, Goanvic V, Sabbagh O, Richoux C, Weinstein A, Dufayet G, Lejoyeux M. Psychological support system for hospital workers during the covid-19 outbreak: rapid design and implementation of the covid-psy hotline. Front Psychiatry 2020;11:511.
- [67] Lefèvre H, Stheneur C, Cardin C, Fourcade L, Fourmaux C, Tordjman E, Touati M, Voisard F, Minassian S, Chaste P, Moro MR, Lachal J. The bulle: support and prevention of psychological decompensation of health care workers during the trauma of the COVID-19 epidemic. J Pain Symptom Manage 2021;61:416–22.