

Proceedings of NIE 2020;1(1):41-51 https://doi.org/10.22920/PNIE.2020.1.1.41 pISSN 2733-7243, eISSN 2734-1372

Structure and Seasonal Patterns of Ground Beetles Community in Wangpi-Cheon Watershed, South Korea

Jinyoung Park¹*[©], Jong Kook Jung²[©], Jin Yeol Cha¹[©], Jong Bong Choi³[©], Jong Kyun Park³[©]

ABSTRACT

Ground beetle fauna of Wangpi-cheon watershed in Yeongyang-gun to Uljin-gun, Gyeongsangbuk-do was investigated from May to October in 2012. Ground beetles were collected by pitfall trapping. A total of 38 species of 20 genera belonging to 8 subfamilies were identified from 2,486 collected ground beetles. Species richness was high in Pterostichinae (16 species), Carabinae (8 species), Harpalinae (5 species), Callistinae (3 species), Nebriinae (3 species) and others (1 species). Dominant species were *Synuchus cycloderus* (1,025 individuals) and *Aulonocarabus seishinensis seishinensis* (332 individuals), *Pristosia vigil* (133 individuals), and *Coptolabrus smaragdinus branickii* (117 individuals) in order. Monthly changes in abundance of upper dominante genera *Pterostichus*, *Aulonocarabus*, *Coptolabrus* species and Synuchus, Pristosia, Colpodes species showed that the former had the highest number in August whereas the latter increased in June and September. The genus *Pterostichus* species were preferred in deciduous forest in Wangpicheon watershed, while the genus *Synuchus* species were collected in mixes forest adjacent to farmland and recreation facilities and the genera *Chlaenius*, *Harpalus* species were collected in mixes forest adjacent to farmland nearby stream. Non-metric multidimensional scaling (NMDS), ground beetles and sites could be divided into two distinct groups: St. 1, St. 2, St. 3 group and St. 4 group. Some species such as *Pterostichus orientalis orientalis*, *P. vicinus* and *P. bellatrix* were particularly abundant at St. 4.

Keywords: Carabidae, Diversity, Ground beetle, Korea, Wangpi-cheon watershed

Introduction

Mountainous areas generally have high biodiversity because vegetation and habitat environment of wildlife

Received September 18, 2020; Revised September 27, 2020; Accepted September 29, 2020

*Corresponding author: Jinyoung Park e-mail entopark@nie.re.kr

https://orcid.org/0000-0003-2612-6966

are more dependent on the altitude and slope compare to low-altitude areas, which enables animals to adapt to certain environment, and they have better preserved environment than lower areas where a wide range of human activities take place (Lomolino, 2001). The ecosystem monitoring aims to assess how the structure, composition and functions of an ecosystem would change according to natural factors or human activities (Noss, 1990; Spellerberg, 1991), and data on the regional biota, density and distribution of species, and biological/non-biological



¹Team of Protected Area Research, National Institute of Ecology, Seocheon, Korea

²Division of Forest Insect pets and Diseases, National Institute of Forest Science, Seocheon, Korea

³Department of Applied Biology, College of Ecology & Environmental Sciences, Kyungpook National University, Sangju, Korea



environment are very important monitoring factors. Bioindicators can be used to assess biodiversity in certain areas, by monitoring environmental changes including wildlife habitat, assemblage or ecosystem (McGeogh, 1998). In particular, data on biodiversity in mountainous areas, whose environment is less disrupted by human, are important in the long-term for effective management and use of bioresources as well as biodiversity conservation. However, there have been few studies regarding long-term biodiversity monitoring, more specifically, few systematic analyses on ground beetles, which play an important ecological role in mountainous areas.

Ground beetles are generally known that more than the majority of the species are carnivorous and that they show dimorphism in their hind wings according to environmental characteristics (Lövei & Sunderland, 1996). To collect ground beetles, pitfall traps are standardized and wildly used around the world thanks to their low cost and easy comparison among collecting sites (Lövei & Sunderland, 1996; Niemelä et al., 2000; Southwood, 1978). Most species of Carabidae, except for some such as Halpalinae and Zabrinae, are carnivorous, eating small arthropods including earthworms, aphids, and snails, which indicates they play a significant role in the ecosystem (Lövei & Sunderland, 1996). Due to these eating properties, ground beetles are considered an important natural enemy in the agricultural industry (Holland, 2002; Kromp, 1999) and domestically there was an attempt to use them as a natural enemy of gall-midge (Thecodiplosis japonensis), which did not succeed (Kubota et al., 2001). Meanwhile, when it comes to wing athrophy in hind wings, brachypterous individuals were more likely to be found than macropterous ones in the habitats with less environmental changes like mountainous areas (Darlington, 1943). Particularly, most species belonging to Carabinae or Pterostichinae were brachypterous, with their hind wings atrophied, which weakens their flight capabilities, or the ability to move a long distance. Therefore, severance or changes in their habitats could lead to a decrease in biodiversity (Niemelä et al., 2000). Due to these ecological locations and biological characteristics, Carabidae have been reported as a taxonomic group suitable to be used as bioindicators (Lovei & Sunderland, 1996; Pearce & Venier, 2006; Thiele, 1977).

Regarding studies on insect fauna around the Wangpi-

cheon watershed, a survey conducted by the Daegu Regional Environmental Office (2010) reported 209 species of 15 orders of insect fauna and more recently Gyeongsangbuk-do (2012) reported 304 species of 16 orders of insect fauna in its feasibility survey and master plan report for the designation of the Wangpi-cheon watershed as UNESCO Biosphere Reserve. However, those studies were based on light traps and sweeping for collection and even some reports didn't include Carabidae in their lists. This study aims to provide basic and biodiversity information on distribution characteristics and assemblage structures of Carabidae that inhabit the Wangpi-cheon watershed by using pitfall traps.

Materials and Methods

Study sites

Wangpi-cheon watershed is a stream that originates from Mt. Geumjangsan (849 m), stretching from Subi-myeon, Yeongyang-gun, to Onjeong-myeon, Uljin-gun, joins the Gwangcheon and Maehwacheon tributaries, and flows into the Ease Sea. The stream runs through several administrative districts including Uljin-gun and Yeongyanggun. Although Wangpicheon floristically belongs to the Middle Province, it shows a mixed flora of northern and southern plants due to its geological properties. Around the Seongryu Cave, which is in a limestone area, there are Korean box tree (Buxus microphylla var. koreana Nakai) and Arbor vitae (Thuja orientalis Linne) assemblages and also Thymus quinquecostatus Celak, a northern species. We surveyed at the four sites according to the administrative district, habitat characteristics of vegetation, surrounding environment (Table 1).

Sampling and identification

Pitfall traps were installed considering the fact that ground beetles usually live on the surface of land. There were 10 traps with a 10 m interval and the top of the trap was placed at the height of the surface. Transparent plastic bottles with 130 mm height, 95 mm diameter and 500 mL volume were used as the pitfall traps and had plastic filters with 6 holes of 150 mm diameter to protect the captured ground beetles from mid- and large-sized animals like rodents. The traps were filled with a preservative (50 mL, environmentally friendly antifreeze,

Table 1. Habitat environments of each survey sites in Wangpi-cheon Watershed

Site	Habitat environment	Location
1	Mixed forest adjacent to recreation facilities (pensions etc)	Suha-ri, Subimyeon, Yeongyang-gun, Gyeongbuk
2	Mixed forest adjacent to farmland nearby stream	Suha-ri, Subi-myeon, Yeongyang-gun, Gyeongbuk
3	Mixed forest adjacent to a few farmland and deserted house	Ssangjeon-ri, Seo-myeon, Uljin-gun, Gyeongbuk
4	Decideous forest with limited outside access	Wangpi-ri, Seo-myeon, Uljin-gun, Gyeongbuk



 Table 2. List of ground beetles collected in Wangpi-cheon Watershed

Subfamily	Species	Wing	Sites			
Subtaining	Species	forms	St. 1	St. 2	St. 3	St. 4
Carabinae	Aulonocarabus seishinensis seishinensis	В	17	26	87	202
	Aulonocarabus koreanus koreanus	В			1	
	Calosoma maximowiczi	В	1			
	Coptolabrus jankowskii jankowskii	В	8	7	1	14
	Coptolabrus smaragdinus branickii	В	56	58	3	
	Coreocarabus fraterculus affinis	В			21	7
	Eucarabus sternbergi sternbergi	В	2	11	25	13
Nebriinae	Leistus niger niger	M			7	14
	Nebria chinensis chinensis	M	3	6		
	Nebria komarovi	M				6
Pterostichinae	Dolichus halensis halensis	В				7
	Colpodes xestus	В			7	88
	Pristosia vigil	В		27	16	90
	Synuchus cycloderus	M	430	226	340	29
	Synuchus nitidus	M	22		5]
	Synuchus sp.1	M	17	7	1	
	Pterostichus ishikawai	В		11	2	5
	Pterostichus scurrus	В		3	1	82
	Pterostichus audax	В		2	3	74
	Pterostichus orientalis	В				122
	Pterostichus teretis	В			3	39
	Pterostichus bellator bellator	В				36
	Pterostichus microcephalus	В			1	
	Pterostichus vicinus	В				50
	Pterostichus sp.1	В]
	Trigonognatha coreana	M	2	7	1	
Harpalinae	Harpalus griseus	M]
	Harpalus eous	M		4		
	Harpalus vicarius	M		1		
	Harpalus sinicus sinicus	M		1		
	Trichotichus sp.1	M		2		
Patrobinae	Patrobus flavipes	M]
Callistinae	Chlaenius naeviger	M	6	45	2	
	Chlaenius virgulifer	M	2			
	Chlaenius pallipes	M	1			
Lebiinae	Cymindis collaris	В		2	3	
Brachininae	Brachinus stenoderus	M		1		50
Number of species		13	19	20	34	
Number of individuals			567	447	530	942

B, brachypterous; M, macropterous.



Super-A Green; SK chemicals, Suwon, Korea). The survey was conducted 14 times from May to October in 2012. The pitfall traps were collected at a 10 day interval - one time in May and October and three times from June to September each. Collected ground beetles were brought to a laboratory and dried, mounted, and identified with the species level under a dissecting microscope (SZ40, ×20; Olympus, Tokyo, Japan). The identification was performed according to Habu (1967; 1973; 1978), Kwon and Lee (1984), and Park and Paik (2001), Löbl and Smetana (2003), and Park (2004). The specimens examined were deposited in the J.Y. Park Collection, Gusan, South Korea.

Community structure analysis

Pielou's species diversity index (H', Pielou, 1966), Mc-Naughton's dominance index (Dl, McNaughton 1967), Margalef's species richness index (Rl, Margalef, 1958) and Pielou's species evenness index (El, Pielou, 1975) were calculated and the formulas are as follows:

$$H'=-\Sigma [ni/N \cdot log_2 ni/N]$$

n_i means the number of individuals at i-th species and N means the total number of individuals (Pielou, 1966).

D1=ni+n2/N

 n_1 means the number of dominant species individuals, n_2 means the number of subdominant species individuals, N means the total number of individuals (McNaughton, 1967).

S means the total number of species and N means the total number of individuals (Margalef, 1958).

El=H'/log₂ S

H' means the species diversity index and S means the total number of species (Pielou, 1975).

To summarize and compare ground beetle compositions at four sties, a similarity matrix of Bray-Curtis similarity values (Clarke & Warwick, 2001) obtained from the long-transformed ground beetle assemblage data was analyzed. Non-metric multidimensional scaling (NMDS) was performed with 30 permutations because this scaling performs well for ecological data that are non-normal or are on arbitrary, discontinuous, or otherwise questionable scales (McCune et al., 2002). The NMDS is an iterative procedure, constructing the plot by successively refining the positions of points until satisfied (Clarke & Warwick, 2001). In addition, first two dimensions often provide a reasonable starting point to the iterative computations for the 2-dimensional configuration (Clarke & Warwick, 2001). The stress value obtained from the NMDS analysis is a measure of distortion between the positions of real data points and their graphical representation. Thus, a low stress value represents few distortions from the real position of the data points and is associated with a graph that more accurately represents the dissimilarities in species composition. A one-way ANOSIM permutation test with a maximum of 999 permutations was used to assess the significance of differences between pre-defined groups of sample sites in multidimensional analyses; the Global R value approaches 1 if differences among ecological grades exist (Clarke & Warwick, 2001). Group averaging cluster analysis was also performed for determining of groups. Ground beetle assemblage data were transformed by log10 (N+1) when necessary to meet the assumption of normality. All multivariate analyses and calculation of the biodiversity index were performed using PRIMER v5.0 software (Premier Biosoft, Palo Alto, CA, USA; Clarke & Warwick, 2001).

Results

A total of 38 species belonging to seven subfamilies were identified from 2,486 collected ground beetles (Table 2). The numbers of species and individuals of each taxonomic group identified in this study were as follows: 16 species (42.11%) and 1,758 individuals (70.72%) of

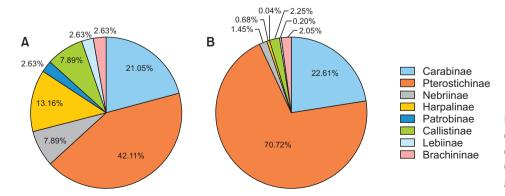


Fig. 1. Composition of species richness and abundance of each taxa in the subfamilies of Carabidae. (A) species ratio, (B) abundance ratio.



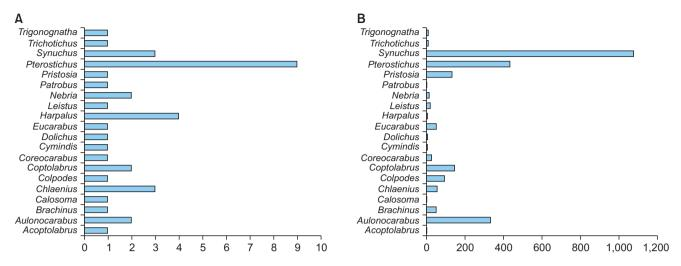


Fig. 2. Composition of species richness and abundance of each genus. (A) species, (B) abundance.

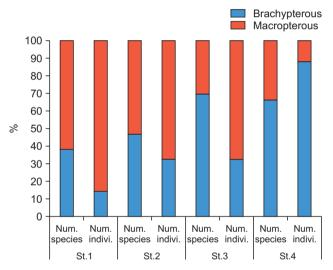


Fig. 3. Composition of species richness and abundance ratio of each wing forms to surveyed sites. Num., number; Indivi., individual.

Pterostichinae, 8 species (21.05%) and 562 individuals (22.61%) of Carabinae, 5 species (13.16%) and 17 individuals (0.68%) of Harpalinae, 3 species (7.89%) and 56 individuals (2.25%) of Callistinae, 3 species (7.89%) and 36 individuals (1.45%) of Nebriinae, 1 species (2.63%) and 51 individuals (2.05%) of Brachininae, 1 species (2.63%) and 5 individuals (0.20%) of Lebiinae, and 1 species (2.63%) and 1 individual (0.04%) of Patrobinae (Fig. 1). At the genus level, 9 species and 435 individuals of *Pterostichus*, 4 species and 7 individuals of *Harpalus*, 3 species and 56 individuals of *Chlaenius*, 3 species and 1,078 individuals, of *Synuchus*, were collected, followed by 2 species and 15 individuals of *Nebria* and *Aulonocarabus*, respectively. Other 9 genus for 1 species, respec-

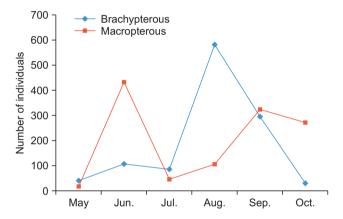


Fig. 4. The change of individual of each wing forms according to surveyed seasons. Jun., June; Jul., July; Aug., August; Sep., September; Oct., October.

tively (Fig. 2). Twenty-one species (1,237 individuals) were brachypterous and 17 species (1,249 individuals) were macropterous (Table 2). Site 4 had the highest number of species and individual compared to other sites (Fig. 3). Monthly changes in individual numbers of brachypterous and macropterous showed that the former had the highest number in August whereas the latter increased in June and September (Fig. 4).

Monthly changes in abundance of upper dominante genera *Pterostichus*, *Aulonocarabus*, *Coptolabrus* species and *Synuchus*, *Pristosia*, species showed that the former had the highest number in August whereas the latter increased in June and September. While *Colpodes* species showed that had the highest number in June and August (Fig. 5).

The DI for each site was 0.54 to 0.85, and the average DI was in the order of St. 3> St. 1> St. 2> St. 4. The H'



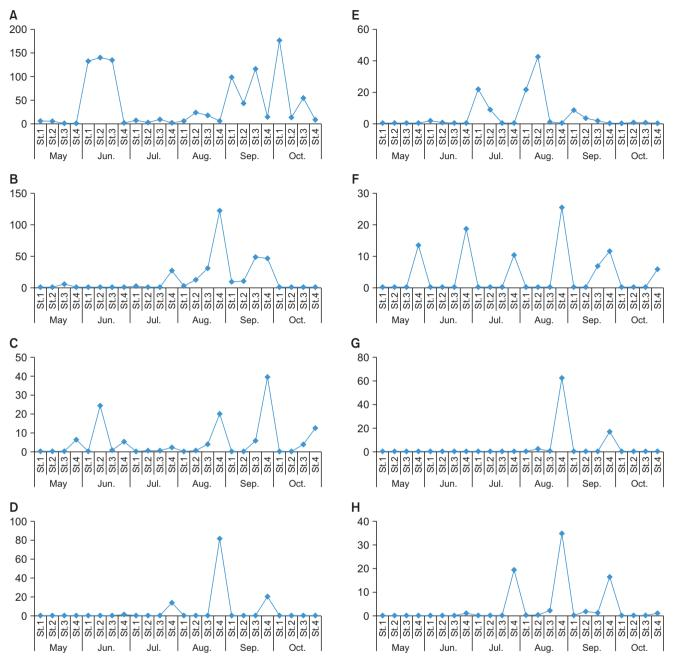


Fig. 5. Seasonal fluctuation of eight dominant species at each month. (A) *Synuchus cycloderus*, (B) *Aulonocarabus seishinensis*, (C) *Pristosia vigil*, (D) *Pterostichus orientalis*, (E) *Coptolabrus smaragdinus branickii*, (F) *Colpodes xestus*, (G) *Pterostichus scurrus*, (H) *Pterostichus audax*. Jun., June; Jul., July; Aug., August; Sep., September; Oct., October.

for each site was 1.31 to 2.73, and the average H' was in the order of St. 4> St. 2> St. 3> St. 1. The species RI for each site was 1.21 to 2.31, and the average RI was in the order of St. 4> St. 2> St. 3> St. 1. The species EI for each site was 0.54 to 0.81, and the average EI was in the order of St. 4> St. 2> St. 3> St. 1. St. 4 had the lowest dominance and the highest diversity, richness and evenness (Table 3).

The dominant species was *Synuchus cycloderus* (41.2%), followed by *Aulonocarabus seishinensis seishinensis* (13.4%) and *Pristosia vigil* (5.4%). *S. cycloderus* were found in all study sites but the highest number of 430 was from St.1 followed by St. 3 (340), St. 2 (226) and St. 4 (29). Also, *A. seishinensis seishinensis* were found in all study sites but the highest number of 202 was from St.4 followed by St. 3 (87), St. 2 (26) and St. 1 (17) (Table 2).



Table 3. Community structure and diversity of each surveyed site in Wangpi-cheon Watershed

Site	Season	Community structure			Diversity			
		Species	Abundance	DI	H'	RI	EI	
St. 1	May	4	9	0.78	1.45	1.37	0.72	
	Jun.	7	151	0.95	0.77	1.20	0.27	
	Jul.	8	44	0.73	2.08	1.85	0.69	
	Aug.	4	36	0.75	1.61	0.84	0.81	
	Sep.	8	138	0.80	1.51	1.42	0.50	
	Oct.	4	189	0.97	0.42	0.57	0.21	
	Mean	13	567	0.83	1.31	1.21	0.54	
St. 2	May	2	7	1.00	0.86	0.51	0.86	
	Jun.	8	199	0.83	1.41	1.32	0.47	
	Jul.	7	26	0.69	2.25	1.84	0.80	
	Aug.	11	118	0.57	2.76	2.10	0.80	
	Sep.	11	78	0.69	2.33	2.30	0.67	
	Oct.	4	19	0.89	1.29	1.02	0.65	
	Mean	19	447	0.78	1.82	1.51	0.71	
St. 3	May	2	16	1.00	0.95	0.36	0.95	
	Jun.	7	151	0.93	0.74	1.20	0.26	
	Jul.	6	18	0.78	1.79	1.73	0.69	
	Aug.	14	87	0.57	2.76	2.91	0.72	
	Sep.	11	196	0.86	1.71	1.89	0.49	
	Oct.	4	62	0.97	0.58	0.73	0.29	
	Mean	20	530	0.85	1.42	1.47	0.57	
St. 4	May	3	24	0.88	1.35	0.63	0.85	
	Jun.	12	67	0.46	3.00	2.62	0.84	
	Jul.	16	117	0.42	3.14	3.15	0.78	
	Aug.	19	481	0.43	3.33	2.91	0.78	
	Sep.	16	222	0.39	3.42	2.78	0.86	
	Oct.	7	31	0.68	2.13	1.75	0.76	
	Mean	24	942	0.54	2.73	2.31	0.81	
Total	Mean	38	2,486	0.75	1.82	1.62	0.66	

DI, dominance index; H', species diversity; RI, species richness index; EI, evenness index; Jun., June; Jul., July; Aug., August; Sep., September; Oct., October.

Except St. 4, the dominant species of in May, June, September, and October were macropterous *Synuchus cycloderus*, and the subdominant species were relatively diverse (Table 4). The seasonal fluctuation of eight dominant species at each month is shown in Fig. 5. *A. seishinensis seishinensis*, *Pterostichus orientalis*, *P. scurrus*, *P. audax* and *Coptolabrus smaragdinus branickii* were more abundant in August (Fig. 5B-H). *S. cycloderus*, *P. vigil* and *Colpodes xestus* were abundant in June and September (Fig. 5A, C, F). The genus *Pterostichus* were the highest at St. 4 compared to other sties (Fig. 5).

NMDS and cluster analysis with Simprof test based on the monthly data of ground beetle assemblages revealed that 4 studied sites could be divided into two distinct groups: St. 4 and the others (Fig. 6). ANOSIM results also indicated that the species composition of ground beetles was different according to the sites (Global R=0.432, P=0.001). The stress value for the NMDS configuration was low (stress=0.19), indicating the validity of the graphical representation of the data.



Table 4. Composition of dominant and subdominant species ratio of each surveyed site according to surveyed seasons

Taxa	Season	St. 1	St. 2	St. 3	St. 4
DS	May	Synuchus cycloderus	Synuchus cycloderus	Eucarabus sternbergi sternbergi	Colpodes xestus
	Jun.	Synuchus cycloderus	Synuchus cycloderus	Synuchus cycloderus	Colpodes xestus
	Jul.	Coptolabrus smaragdinus branickii	Coptolabrus smaragdinus branickii	Synuchus nitidus	Aulonocarabus seishinensis seishinensis
	Aug.	Coptolabrus smaragdinus branickii	Coptolabrus smaragdinus branickii	Aulonocarabus seishinensis seishinensis	Aulonocarabus seishinensis seishinensis
	Sep.	Synuchus cycloderus	Synuchus cycloderus	Synuchus cycloderus	Aulonocarabus seishinensis seishinensis
	Oct.	Synuchus cycloderus	Synuchus cycloderus	Synuchus cycloderus	Pristosia vigil
DS ratio (%)	May	23.2	71.4	62.5	58.3
	Jun.	87.4	75.8	89.4	31.7
	Jul.	66.7	40.5	56.1	23.5
	Aug.	61.5	35.9	38.8	25.0
	Sep.	72.5	53.8	61.3	20.3
	Oct.	93.7	68.4	90.3	41.9
SDS	May	Chlaenius naeviger Nebria chinensis chinensis Coptolabrus smaragdinus branickii	Eucarabus sternbergi sternbergi	Coreocarabus fraterculus affinis	Pristosia vigil
	Jun.	Synuchus nitidus	Pristosia vigil	Coreocarabus fraterculus affinis	Eucarabus sternbergi sternbergi
	Jul.	Aulonocarabus seishinensis	Chlaenius naeviger	Synuchus cycloderus	Pterostichus audax
	Aug.	Coptolabrus jankowskii jankowskii	Synuchus cycloderus	Coreocarabus fraterculus affinis	Pterostichus orientalis orientalis
	Sep.	Aulonocarabus seishinensis seishinensis	Aulonocarabus seishinensis seishinensis	Aulonocarabus seishinensis seishinensis	Pristosia vigil
	Oct.	Synuchus sp.1	Synuchus sp.1	Pristosia vigil	Synuchus cycloderus
SDS ratio (%)	May	14.9	28.6	37.5	29.2
	Jun.	7.9	10.2	3.3	13.3
	Jul.	9.5	31.0	36.8	16.8
	Aug.	17.9	20.3	25.0	16.7
	Sep.	7.2	15.4	25.8	17.8
	Oct.	3.7	21.1	6.5	25.8

 $DS, dominant \, species; \, SDS, \, subdominant \, species; \, Jun., \, June; \, Jul., \, July; \, Aug., \, August; \, Sep., \, September; \, Oct., \, October. \, Contract of the property of the property$

Discussion

The NMDS analysis results divided ground beetles largely into two assemblage patterns: one is St. 1–2, 3 group and the other is St. 4 group (Fig. 6). Despite the long physical distance between them, St. 1–2 and St. 3 showed

a similar assemblage pattern. This seems to be because St. 1-3 has mixed forest and St. 2-3 has farmland, which show that the two sites share similarities, resulting in the similar ground beetle assemblage pattern. On the other hand, St. 1 has a different external environment, for example, pensions, camping sites, and adolescent training



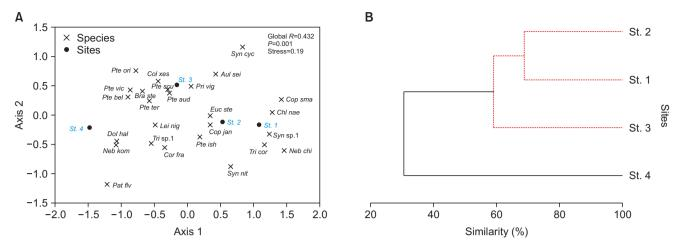


Fig. 6. NMDS (A), cluster analysis with Simprof test (B) and cluster analysis on the ground beetle community data (>5 individuals). Aul sei, Aulonocarabus seishinensis seishinensis; Bra ste, Brachinus stenoderus; Chl nae, Chlaenius naeviger; Col xes, Colpodes xestus; Cop jan, Coptolabrus jankowskii jankowskii; Cor fra, Coreocarabus fraterculus affinis; Cor fra, Coreocarabus fraterculus affinis; Dol hal, Dolichus halensis halensis; Euc ste, Eucarabus sternbergi sternbergi; Lei nig, Leistus niger niger, Neb chi, Nebria chinensis chinensis; Neb kom, Nebria komarovi; Pat flv, Patrobus flavipes; Pri vig, Pristosia vigil; Pte aud, Pterostichus audax; Pte bel, Pterostichus bellator bellator; Pte ish, Pterostichus ishikawai; Pte ori, Pterostichus orientalis; Pte scu, Pterostichus scurrus; Pte ter, Pterostichus teretis; Pte vic, Pterostichus vicinus; Syn cyc, Synuchus cycloderus; Syn nit, Synuchus nitidus; Syn sp.1, Synuchus sp.1; Tri cor, Trigonognatha coreana; Tri sp.1, Trichotichus sp.1.

facilities, which draws many visitors external disruption particularly in July and August (vacation seasons). So St. 1 has a different assemblage pattern with St. 2 even though they are close. St. 4, has decideous forest with limited outside access and stable environment compare to other sites because human access is strictly controlled (Fig. 6). This was also shown in the analysis that divided species according to wing atrophy in hind wings (Table 2). This difference could influence the distributions of these species, and result in a significant decrease in the macropterous group in St. 4, because the flight capability of macropterous species may be restricted by factors such as habitat complexity (Darlington, 1943; Gobbi et al., 2006; Kavanaugh, 1985). In general, it is important to take the wing form into account when analyzing ground beetle assemblages, because the wing form is closely related to the dispersal ability (Lövei & Sunderland, 1996). Brachypterous ground beetles have short functional hind wings and are more abundant in mountains than macropterous ground beetles because mountains provide relatively stable habitats (Darlington, 1943; Gobbi et al., 2006; Kavanaugh, 1985). Furthermore, brachypterous species is associated with climax environments as stable habitats (Brandmayr, 1991). Thus, the changes in community structure of ground beetles may be good indicators for studies on changes in habitats and landscape (Hodkinson & Jackson, 2005). The analysis on eight seasonally dominant species showed that genus Synuchus was found in all study sites with the highest number, Pterostichus orientalis was found only in St. 4. For *P. scurrus*, and *P. audax*, a few individuals were found in St. 2 (3 and 2 individuals, respectively) and St. 3 (1 and 3 individuals, respectively) whereas many were found in St. 4 (82 and 74, respectively).

Generally genus Pterostichus prefers stones, logs, tree bark and debris as shelter (Park & Kwon, 1996a; b). They have been reported as indicator insects in stable forest ecosystems (Langor & Spence, 2006; Molnar et al., 2001; Oates et al., 2005; Pearce & Venier, 2006; Pearsall, 2004; Riley & Browne, 2011;), which is consistent with a reported published by Jung et al. (2012). In comparison with two previous studies that analyzed Carabidae using pitfall traps, 38 species and 2,486 individuals of ground beetles reported in this study for one year showed the similar records with 34 species and 1,041 individuals in Mt. Bangtaesan for one year (Jung et al., 2011) and 32 species and 3,259 individuals in Mt. Sobaeksan for three years (Jung et al., 2012). This study could serve as base data for longterm monitoring by providing, even to a limited extent, information about distribution, assemblage, habitats, etc. of ground beetles which inhabit the Wangpi-cheon watershed in central-northern Korea

And indigenous species like A. seishinensis seishinensis, A. koreanus koreanus, Coptolabrus smaragdinus branickii, Pterostichus scurra, P. audax, P. vicinus, P. teretis, P. vigil, Coreocarabus fraterculus affinis, and Dolichus halensis have been found in all the sites. Considering some other countries conduct long-term monitoring and select indi-



cator species by analyzing the species, Korea also needs to accumulate relative data through long-term monitoring on ground beetles by using pitfall traps in order to select environmental and forest indicator insects based on the data. Moreover, since Korea has many indigenous ground beetle species, continuous monitoring on various environmental and habitat characteristics (forest, soil humidity, temperature, altitude, litter layer, etc.) of indicator species will help find more indigenous species and protect endangered Carabidae species in the country.

This result will provide useful informations with establishment of conservation program and long-term monitoring against environmental change within mountain by using ground beetles.

Conflict of Interest

The authors declare that they have no competing interests.

References

- Brandmayr, P. (1991). The reduction of metathoracic alae and of dispersal power of carabid beetles along the evolutionary pathway into the mountains. In G. Lanzavecchia, and R., Valvassori (Eds.), Form and Function in Zoology: *Proceedings of the International Symposium on Form and Function in Zoology*, Bormio (Sondrio) October 2-4, 1989 (pp. 363-378). Modena: Mucchi Editore.
- Clarke, K.R., and Warwick, R.M. (2001). Change in Marine Communities: An Approach to Statistical Analysis and Interpretation, 2nd ed. Plymouth: Primer-E.
- Daegu Regional Environmental Office. (2010). *Detailed Natural Environment Survey of Wangpicheon Ecosystem and Landscape Conservation Areas*, Daegu: Daegu Regional Environmental Office (in Korean).
- Darlington, P.J., Jr. (1943). Carabidae of mountains and islands: data on the evolution of isolated faunas, and on atrophy of wings. *Ecological Monographs*, 13, 37-61.
- Gobbi, M., De Bernardi, F., Pelfini, M., Rossaro, B., and Brandmayr, P. (2006). Epigean arthropod succession along a 154-year glacier foreland chronosequence in the Forni Valley (Central Italian Alps). Arctic Antarctic and Alpine Research, 38, 357-362.
- Gyeongsangbuk-do. (2012). Feasibility Study for the UNESCO Biosphere Reserve Designation the Wangpicheon Basins and the Basic Plan, Daequ: Gyeongsangbuk-do (in Korean).
- Habu, A. (1967). Fauna Japonica: Carabidae Truncatipennes Group (Insecta: Coleoptera), Tokyo: Hakushin-Sha.
- Habu, A. (1973). *Carabidae: Harpalini* (Insecta: Coleoptera), Tokyo: Keigaku Pub.
- Habu, A. (1978). Fauna Japonica. Carabidae: Platynini: (Insecta: Coleoptera), Tokyo: Keigaku Pub.
- Hodkinson, I.D., and Jackson, J.K. (2005). Terrestrial and aquatic invertebrates as bioindicators for environmental monitoring, with particular reference to mountain ecosystems. *Environmental Management*, 35, 649-666.
- Holland, J.M. (2002). The Agroecology of Carabid Beetles, An-

- dover: Intercept.
- Jung, J.K., Kim, S.T., Lee, S.Y., Park, C.G., Park, J.K., and Lee, J.H. (2012). Community structure of ground beetles (Coleoptera: Carabidae) along an altitudinal gradient on Mt. Sobaeksan, Korea. *Journal of Asia-Pacific Entomology*, 15, 487-494.
- Jung, J.K., Kim, S.T., Lee, S.Y., Yoo, J.S., and Lee, J.H. (2011). Community Structure and Distribution of Ground Beetles (Coleoptera: Carabidae) of Mt. Bangtaesan in Gangwon-do, Korea. Korean Journal of Environment and Ecology, 25, 307-317.
- Kavanaugh, D.H. (1985). On wing atrophy in carabid beetles (Coleoptera: Carabidae), with special reference to Nearctic Nebria. In G.E. Ball (Ed.), Taxonomy, Phylogeny, and Zoogeography of Beetles and Ants: A Volume Dedicated to the Memory of Philip Jackson Darlington, Jr., 1904-1983 (pp. 408-431). Dordrecht: Dr W. Junk Publishers.
- Kromp, B. (1999). Carabid beetles in sustainable agriculture: a review on pest control efficacy, cultivation impacts and enhancement. Agriculture Ecosystems and Environment, 74, 187-228.
- Kubota, K., Kim, J.K., Lee, C.Y., and Furuta, K. (2001). Ground beetle fauna in pinus densiflora forests in Yangyang-gun, Kangwon province, with a special reference to the outbreaks of the pine needle gall-midge (Thecodiplosis japonensis). *Journal of Korean Society of Forest Science*, 90, 632-642.
- Kwon, Y.J., and Lee, S.M. (1984). Classification of the subfamily Carabinae from Korea (Coleoptera: Carabidae). *Insecta Kore-ana*, 4, 1-363.
- Langor, D.W., and Spence, J.R. (2006). Arthropods as ecological indicators of sustainability in Canadian forests. *The Forestry Chronicle*, 82, 344-350.
- Lomolino, M.V. (2001). Elevation gradients of species-density: historical and prospective views. Global Ecology and Biogeography, 10, 3-13.
- Löbl, I., and Smetana, A. (2003). Catalogue of Palaearctic Coleoptera. Vol. 1, Stenstrup: Apollo Books.
- Lövei, G.L., and Sunderland, K.D. (1996). Ecology and behavior of ground beetles (Coleoptera: Carabidae). Annual Review of Entomology, 41, 231-256.
- Margalef, R. (1958). Information theory in ecology. *General Systems*, 3, 36-71.
- McCune, B., Grace, J.B., and Urban, D.L. (2002). *Analysis of Ecological Communities*, Gleneden Beach: MjM Software Design.
- McGeogh, M.A. (1998). The selection, testing and application of terrestrial insects as bioindicators. *Biological Reviews*, 73, 181-201.
- McNaughton, S.J. (1967). Relationships among functional properties of Californian grassland. *Nature*, 216, 168-169.
- Molnár, T., Magura, T., Tóthmérész, B., and Elek, Z. (2001). Ground beetles (Carabidae) and edge effect in oak-hornbeam forest and grassland transects. *European Journal of Soil Biology*, 37, 297-300.
- Niemelä, J., Kotze, J., Ashworth, A., Brandmayr, P., Desender, K., New, T., et al. (2000). The search for common anthropogenic impacts on biodiversity: a global network. *Journal of Insect Conservation*, 4, 3-9.
- Noss, R.F. (1990). Indicators for monitoring biodiversity: a hierarchical approach. *Conservation Biology*, 4, 355-364.
- Oates, R.K., Pavuk, D.M., Purrington, F.F., With, K.A., Bergolc,



- M.L., Hite-Bechstein, K., *et al.* (2005). Carabid beetle (Coleoptera: Carabidae) diversity in forest fragments of Northwestern Ohio. *American Entomologist*, 51, 237-239.
- Park, J.K. (2004). Subfamily Carabinae in Korea (Coleoptera: Carabidae), Suwon: National Institute of Agricultural Science and Technology.
- Park, J.K., and Kwon, Y.J. (1996a). A new subgenus of the Pterostichus from Korea (Coleoptera: harpalidae). *Korean Journal of Entomology*, 26, 93-103.
- Park, J.K., and Kwon, Y.J. (1996b). Classification of the genus Pterostichus Bonelli from Korea (Coleoptera: harpalidae) 5. Subgenus Nialoe. Korean Journal of Entomology, 26, 115-123.
- Park, J.K., and Paik, J.C. (2001). Carabidae: Coleoptera, Suwon: National Institute of Agricultural Science and Technology.
- Pearce, J.L., and Venier, L.A. (2006). The use of ground beetles (Coleoptera: Carabidae) and spiders (Araneae) as bioindicators of sustainable forest management: a review. *Ecological Indi-*

- cators, 6, 780-793.
- Pearsall, I.A. (2004, November 2-4). Carabid beetles as ecological indicators. *Monitoring the Effectiveness of Biological Conservation Conference* (pp. 389-399).
- Pielou, E.C. (1966). Shannon's formula as a measure of specific diversity: its use and misuse. American Naturalist, 100, 463-465.
- Pielou, E.C. (1975). Ecological Diversity, New York: Wiley.
- Riley, K.N., and Browne, R.A. (2011). Changes in ground beetle diversity and community composition in age structured forests (Coleoptera, Carabidae). *ZooKeys*, (147), 601-621.
- Southwood, T.R.E. (1978). *Ecological Methods: with Particular* Reference to the Study of Insect Populations, 2nd ed. London: Chapman & Hall.
- Spellerberg, I.F. (1991). Monitoring Ecological Change, Cambridge: Cambridge University Press.
- Thiele, H.U. (1977). *Carabid Beetles in their Environments*, Berlin: Heidelberg Springer Berlin Heidelberg.