Contents lists available at ScienceDirect

Safety and Health at Work

journal homepage: www.e-shaw.org

Original Article

OSHR

Characterization of Total and Size-Fractionated Manganese Exposure by Work Area in a Shipbuilding Yard



SH@W

Jee Yeon Jeong ^{1,*}, Jong Su Park², Pan Gyi Kim¹

¹ Department of Occupational and Environmental Health, Yong In University, Yongin, Republic of Korea ² Korea Occupational Safety and Health Agency, Gunsan, Republic of Korea

ARTICLE INFO

Article history: Received 22 July 2015 Received in revised form 11 December 2015 Accepted 15 December 2015 Available online 31 December 2015

Keywords: exposure manganese particle size shipbuilding welding fume

ABSTRACT

Background: Shipbuilding involves intensive welding activities, and welders are exposed to a variety of metal fumes, including manganese, that may be associated with neurological impairments. This study aimed to characterize total and size-fractionated manganese exposure resulting from welding operations in shipbuilding work areas.

Methods: In this study, we characterized manganese-containing particulates with an emphasis on total mass (n = 86, closed-face 37-mm cassette samplers) and particle size-selective mass concentrations (n = 86, 8-stage cascade impactor samplers), particle size distributions, and a comparison of exposure levels determined using personal cassette and impactor samplers.

Results: Our results suggest that 67.4% of all samples were above the current American Conference of Governmental Industrial Hygienists manganese threshold limit value of 100 μ g/m³ as inhalable mass. Furthermore, most of the particles containing manganese in the welding process were of the size of respirable particulates, and 90.7% of all samples exceeded the American Conference of Governmental Industrial Hygienists threshold limit value of 20 μ g/m³ for respirable manganese.

Conclusion: The concentrations measured with the two sampler types (cassette: total mass; impactor: inhalable mass) were significantly correlated (r = 0.964, p < 0.001), but the total concentration obtained using cassette samplers was lower than the inhalable concentration of impactor samplers.

Copyright @ 2015, Occupational Safety and Health Research Institute. Published by Elsevier. This is an open access article under the CC BY-NC-ND license (http://creativecommons.org/licenses/by-nc-nd/4.0/).

1. Introduction

Shipbuilding refers to the construction of ships and other floating vessels. It normally takes place in a specialized facility known as a shipbuilding yard. Welding is a major task in shipbuilding yards that generates welding fumes. Owing to the condensation of the high-temperature metal vapor released into the air from the welding arc, welding fume is generated during transfer of molten metal from the electrode to the base metal. The constituents of the welding fume and its contents depend on welding type, welding condition, materials being fused, and filler materials. A significant amount of welding in shipbuilding yards is performed on steel. Inevitably, manganese (Mn) is present in the base metals being joined and the filler wire being used, and, hence, in the fumes to which workers are exposed.

Manganese is an essential element and is required for adequate functioning of the human central nervous system. However, high, long-term occupational exposure to manganese can result in manganism, a severe neurological disorder characterized by movement disturbances and cognitive deficits [1,2].

In 1985, the first case of occupational disease due to exposure to manganese was reported at a welding rod manufacturing company in Republic of Korea [3]. Prior to 2002, a total of 10 cases of occupational disease due to manganese were reported: three workers involved in crushing materials containing manganese, one metal assembly line worker, and six welders [3]. Thus, minimizing the concentration of manganese that welders are exposed to is very important for protecting their health.

Currently, the Occupational Safety and Health Administration [4] in the USA has a permissible exposure limit for welding fume as individual metals or total particulate mass. The permissible exposure limit for manganese is $5,000 \ \mu g/m^3$, set as a ceiling for total fume and dust, while for iron oxide fume it is $10,000 \ \mu g/m^3$, set as an 8-hour time-weighted average (TWA) [4]. The Ministry of

^{*} Corresponding author. Department of Occupational and Environmental Health, Yong In University, 134 Yongindaehak-ro Cheoin-gu Yongin-si, Gyeonggi-do, Republic of Korea, 449-714.

E-mail address: jyjung@yongin.ac.kr (J.Y. Jeong).

^{2093-7911/\$ -} see front matter Copyright © 2015, Occupational Safety and Health Research Institute. Published by Elsevier. This is an open access article under the CC BY-NC-ND license (http://creativecommons.org/licenses/by-nc-nd/4.0/). http://dx.doi.org/10.1016/j.shaw.2015.12.003

Table 1ACGIH TLV changing history for manganese

Substance type	Year	TLV ($\mu g/m^3$)
Manganese	1948–1959 1960–1962 1963–1969	TWA: 6,000 TWA: 5,000 Ceiling: 5,000
Manganese and compounds	1970-1981	Ceiling: 5,000 as Mn
Manganese fume	1977 proposed 1979–1994	TWA: 1,000 as Mn TWA: 1,000 as Mn STEL: 3,000 as Mn
Manganese dust and compounds	1982–1987 1986 proposed 1988–1994	Ceiling: 5,000 as Mn TWA: 5,000 as Mn TWA: 5,000 as Mn
1.1. Manganese, element, and inorganic compounds	1.1. 1992 proposed 1.1. 1995–2012 1.1. 2009 proposed 1.1. 2013–present	1.1. TWA: 200 as Mn 1.1. TWA: 200 as Mn 1.1. TWA: 100 (I), 20 (R) as Mn TWA: 100 (I), 20 (R) as Mn

ACGIH, American Conference of Governmental Industrial Hygienists; I, inhalable fraction; Mn, manganese; R, respirable fraction; STEL, short-term exposure limit; TLV, threshold limit value; TWA, time-weighted average.

Employment and Labor (MoEL) in Republic of Korea also has an occupational exposure standard (OES) of welding fume as individual metals or total particulate mass. Currently, the OES for manganese is $1,000 \ \mu\text{g/m}^3$, set as an 8-hour TWA [5]. The National Institute for Occupational Safety and Health considers welding fumes carcinogenic and recommends that the exposure be maintained at the lowest feasible level [6].

Until 2004, the threshold limit value (TLV) of the American Conference of Governmental Industrial Hygienists (ACGIH) for welding fume generated from stick welding or oxy-gas welding of iron, mild steel, or aluminum was 5,000 μ g/m³ as total particulate mass. However, in 2004, this value was withdrawn based on the consideration that welding fumes are variable in composition and require more study. The TLV-TWA for manganese was set at 6,000 µg/m³ during 1948–1959, 5,000 µg/m³ in 1960–1962, 1,000 μ g/m³ in 1979, and 200 μ g/m³ in 1992 [7]. After studying the element since it first appeared on their Notice of Intended Change List in 2009, the ACGIH recently adopted changes to the TLV for manganese in 2013. The manganese TLV of 200 μ g/m³ was lowered to 20 μ g/m³ for respirable particulate matter and to 100 μ g/m³ for inhalable particulate matter with a note indicating that the TLV is based on neurobehavioral and neuropsychological changes [8]. Table 1 summarizes the historical ACGIH's TLVs for manganese by the exposed substance types.

The regional deposition pattern of particulates in the respiratory tract affects the pathological potential of inhaled particles. The human respiratory tract can be divided into three main regions based on size, structure, and function, namely, the head, the tracheobronchial region, and the gas-exchange region. Recently, many studies have suggested that the neurological impairment of welders during welding operations is associated with exposure to manganese in welding fumes [1,2,9,10]. In addition, the ACGIH has recently adopted a new stricter limit for manganese-containing respirable particulates. However, no studies on concentrations of manganese exposure in welders by particle size in shipbuilding yards could be found. Related papers present the total manganese concentration containing all airborne sizes.

Here, we present the results of a study on manganese exposure of welders by work area in a shipbuilding yard. The objective of this work was to characterize manganese exposure associated with work areas and manganese concentration distribution by particle size, and to compare the mass concentrations obtained using a three-piece cassette sampler (total particulates) and a sizeselective impactor sampler (inhalable, thoracic, and respirable particulates).

2. Materials and methods

All samples were collected from the main work areas at one shipbuilding yard in Republic of Korea. The job contents, welding types used, and number of workers sampled in the work areas were as follows. In steel cutting, steel plates are cut into the parts that will form the hull and deck sections of a ship typically using a thermal plasma cutting technique, and 10 workers were sampled in this work area. In the block assembly, the cut steel is assembled into smaller blocks. Almost 95% of the work in this work area was CO₂ arc welding, and the remainder was grinding. A total of 32 workers in this work area were sampled. In block erection, smaller blocks are assembled into larger sections that are mounted together, which finally becomes a complete ship. All work in this area was CO₂ arc welding. We sampled 21 workers in this work area. Ships should be outfitted with support equipment, such as plumbing, electrical installation, etc. There are two major processes for outfitting: outfitting preparation and outfitting installation. The CO₂ arc welding workload of outfitting preparation and installation was smaller than that in the other work areas (preparation: 80%; installation: 90%). However, these work areas used tungsten inert gas (argon) welding (preparation: 20%; installation: 10%). We sampled seven (preparation) and 16 (installation) workers in these work areas.

2.1. Personal air sampling and analysis

A total of 86 samples of air particulates were collected from employees in five main processes using a closed-face 37-mm cassette sampler, and the total manganese was analyzed. All cassette samples were collected on mixed cellulose ester substrates at a flow rate of 2.0 L/min using personal air sampling pumps (Gilian BDX-II; Sensidyne, St Petersburg, FL, USA). Each 37-mm cassette sampler was positioned in the personal breathing zones of employees during their normal work activities.

In the same employees, 86 impactor samples were collected using eight-stage cascade impactor samplers (Marple Series 290; MSP Corporation, Shoreview, MN, USA), which were also positioned in employees' personal breathing zones and analyzed for manganese.

All impactor samples were collected on Mylar substrate (from Stage 1 to Stage 8) and polyvinyl chloride substrate (backup stage) at a flow rate of 2.0 L/min, using personal air sampler pumps (Gilian BDX-II; Sensidyne). The aerodynamic diameter cut points for the impactor samplers at a flow rate of 2.0 L/min were $> 21.3 \mu m$ (Stage 1), 14.8 μm (Stage 2), 9.8 μm (Stage 3), 6.0 μm (Stage 4), 3.5 μm (Stage 5), 1.55 μm (Stage 6), 0.93 μm (Stage 7), 0.52 μm (Stage 8), and $< 0.52 \mu m$ (final backup stage). All impactor samples were collected on the substrates, which were sprayed with silicone to minimize particle bounce during sampling.

Manganese content analyses were performed by inductively coupled plasma/mass spectrometry according to the National Institute for Occupational Safety and Health analytical method 7302, which has a limit of detection of 0.02 µg/sample [11].

2.2. Data analysis

The concentration of manganese in air was determined by dividing the sum of analyte masses on all filters in a sample by the volume of sampled air. The inhalable, thoracic, and respirable mass concentrations of manganese on the impactor samples were calculated using the ACGIH/International Organization for Standardization dust criteria [12]. Size-selective mass concentrations were calculated using Simpson's rule in a tabular–graphical approach to estimate the contribution of each impactor stage to the

Table 2

Inhalable, thoracic, and respirable factors for each stage obtained from ACGIH/ISO size-selective curves and Simpson's rule

Stage	:	Size range	e(μm)	Respirable	Thoracic	Inhalable
	Lower limit	Upper limit	Midpoint*	factors	factors	factors
1	21.3	42	31.55	0.000	0.010	0.580
2	14.8	21.1	17.95	0.000	0.104	0.671
3	9.8	14.8	12.30	0.005	0.338	0.740
4	6	9.8	7.90	0.065	0.669	0.812
5	3.5	6	4.75	0.360	0.861	0.876
6	1.55	3.5	2.53	0.819	0.930	0.930
7	0.93	1.55	1.24	0.962	0.964	0.964
8	0.52	0.93	0.73	0.979	0.979	0.979
Backup	0	0.52	0.26	0.992	0.992	0.992

 \ast The midpoint of the lower and upper limits for each stage {MP = [(UL - LL)/2] + LL}.

ACGIH, American Conference of Governmental Industrial Hygienists; ISO, International Organization for Standardization; LL, lower limit; MP, midpoint; UL, upper limit.

overall particle size fraction of interest [13]. Table 2 gives the particle size range, midpoint, and factors applied to each impactor stage to estimate the inhalable, thoracic, and respirable mass concentrations. Size distributions of manganese-containing particles in air were estimated for each impactor sample [13].

All statistical analyses were performed using PC-SPSS version 18.0 (IBM Corporation, Armonk, NY, USA). For the concentration of data below the limit of detection, a value of one-half the limit of detection was assigned to the data [14]. Distributions of the data on exposure to airborne manganese-containing particles were examined by the Kolmogorov-Smirnov test. As a result, all logtransformed data were found to be normally distributed; hence, the geometric mean (GM) and geometric standard deviation were calculated. The analysis of variance (ANOVA) procedure was used to conduct a comparison of the differences between the means of five different work areas in the shipbuilding yard. One-way ANOVA were used to investigate these differences between means using the general linear model procedure. In these procedures, the logarithm of exposure was used as the outcome variable, and Scheffe's test option was specified to identify specific differences between the different means. Pearson's correlation coefficients were obtained to assess the relationships between the sampler types and the concentrations of exposure agents using the Proc Corr procedure. Graphs of the sampler types and exposure agents were prepared in SigmaPlot 10.0 (Systat Software Inc., San Jose, CA, USA).

3. Results

3.1. Samples of 37-mm cassette

Table 3 presents the total airborne manganese mass concentrations measured using 37-mm cassette samplers by work area. The GM concentration of outfitting preparation (25.0 μ g/m³) was significantly lower than that of block assembly (198.4 μ g/m³), block erection (98.1 μ g/m³), and outfitting installation (99.4 μ g/m³; Scheffe's test: *p* = 0.03). Even though the GM concentration of block assembly was the highest, there were no significant differences among the total airborne manganese mass concentrations in block assembly, block erection, and outfitting installation (*p* = 0.515).

Tables 3 and 4 summarize the percentage of 37-mm cassette samples that exceeded the Korean MoEL's OES of 1,000 μ g/m³ for manganese and the ACGIH's TLV of 100 μ g/m³ for manganese as inhalable mass [5,8]. The percentage of samples that exceeded the

Table 3

Total airborne manganese mass concentrations by work area using 37-mm cassette samplers placed in breathing zones of workers, and excess rate of Korean MoEL's OES for manganese

Work area	n	GM $(\mu g/m^3)$	GSD	Range (µg/m ³)	Excess rate (%)
Steel cutting	10	60.5	4.0	52.0-407.4	0.0
Block assembly	32	198.4	5.7	58.2-2,335.1	18.8
Block erection	21	98.1	6.4	4.3-2,596.6	14.3
Outfitting preparation	7	25.0	3.4	2.4-109.9	0.0
Outfitting installation	16	99.4	4.9	8.0-1,345.2	6.3
Total	86	108.1	5.7	2.4-2,596.6	11.6

GM, geometric mean; GSD, geometric standard deviation; MoEL, Ministry of Employment and Labor; *n*, number of samples; OES, occupational exposure standard for manganese of MoEL in Republic of Korea = $1,000.0 \text{ } \mu\text{g/m}^3$.

OES was highest in the block assembly working area. By contrast, the percentage of samples that exceeded the OES in the steel cutting and outfitting preparation work areas was lower than that in all the other work areas. The percentages of samples that exceeded the OES in the block assembly, block erection, and outfitting installation work areas were 18.8%, 14.3%, and 6.3%, respectively. No samples exceeded the OES by 1.0 times in the steel cutting or outfitting preparation work areas. However, 71.9% of the sampled workers in the block assembly exceeded the TLV of the ACGIH.

3.2. Eight-stage impactor samples

Table 5 summarizes the airborne manganese mass concentrations of all size fractions measured using eight-stage impactor samplers and mass median aerodynamic diameter by work area. The GM concentration of the outfitting preparation area (55.8 µg/ m³) was significantly lower than that of the block assembly (323.0 μ g/m³), block erection (193.2 μ g/m³), and outfitting installation areas (186.0 μ g/m³; Scheffe's test: p = 0.04). Although the GM concentration of the block assembly area was the highest, there were no significant differences among the total airborne manganese mass concentrations in the block assembly, block erection, and outfitting installation areas (p = 0.33). Similar to cassette samplers, the mass concentrations for all sizes of manganese-containing particles collected with impactor samplers were higher in the block assembly area than in all other areas. All work areas except for steel cutting indicated that the range of mass median aerodynamic diameters was 0.21-0.31 µm.

Table 4 summarizes the inhalable, thoracic, and respirable mass concentrations using impactor samplers, and the excess rate of ACGIH's TLV for manganese. In all work areas, exposure to respirable manganese components existed, indicating the potential for exposure to airborne manganese-containing particles of sizes suitable for depositing in the alveolar region of the lung. In addition, inhalable and thoracic mass concentration exposure components existed, suggesting the potential for exposure to manganese-containing particles in the upper airways.

Fig. 1 depicts the content proportions of respirable, thoracic, and inhalable mass concentrations of all size fractions. The respirable mass concentration contents of all work areas except for the steel cutting work area exceeded 80.0%: block assembly, 85.9%; block erection, 87.4%; outfitting preparation, 82.6%; and outfitting installation, 87.9%. However, the respirable mass concentration content of all size fractions in the steel cutting work area was 39.5%.

Regarding the respirable fraction, the percentages of samples that exceeded the ACGIH TLV of $20 \ \mu g/m^3$ in the steel cutting, block assembly, block erection, outfitting preparation, and outfitting

Table 4

Inhalable, thoracic, and respirable manganese mass concentrations calculated by ACGIH/ISO respiratory system deposit model, and excess rate of ACGIH's TLV for manganese

Facility	Work area	п		Manganese concentration						
				Inhalable		Thoracic		Respirable		
			$GM (\mu g/m^3)$	GSD	Excess rate (%)	GM (μg/m ³)	GSD	GM (μg/m ³)	GSD	Excess rate (%)
Shipbuilding yard	Steel cutting	10	88.6	3.3	40.0	62.2	3.3	43.3	3.4	80.0
	Block assembly	32	307.4	4.4	71.9	292.7	0.3	277.6	4.3	96.9
	Block erection	21	185.0	5.2	71.4	178.8	5.1	168.9	5.1	90.5
	Outfitting preparation	7	52.6	3.8	42.9	49.4	3.8	46.1	3.8	85.7
	Outfitting installation	16	178.5	3.9	81.3	172.0	3.9	163.5	3.9	87.5
Total		86	184.0	4.6	67.4	169.6	4.7	155.1	4.8	90.7

ACGIH, American Conference of Governmental Industrial Hygienists; GM, geometric mean; GSD, geometric standard deviation; ISO, International Organization for Standardization; n, number of samples; TLV, threshold limit value of ACGIH = 100.0 μ g/m³ as inhalable mass and 20.0 μ g/m³ as respirable mass.

installation work areas were 80.0%, 96.9%, 90.5%, 85.7%, and 87.5%, respectively.

3.3. Comparison of sample types

Fig. 2 shows a scatterplot constructed utilizing the airborne manganese concentrations measured using 37-mm cassette samplers (total) relative to the inhalable concentrations measured using impactor samplers. The concentrations measured by the two sampler types were significantly correlated (r = 0.964, p < 0.001), and the relationship is described by the regression equation:

Log total (cassette) = 1.099 Log inhalable (impactor) - 0.456. (1)

4. Discussion

The data in Tables 2 and 3 present the airborne exposure to total manganese in the studied work areas. Workers with the highest exposure were from the block assembly, block erection, and outfitting installation work areas. One possible explanation for this result is that these work areas may be partially confined spaces, and thus, it may be very difficult to remove the welding fumes using a local or general ventilation system. Confined and enclosed spaces are common in shipbuilding, because work is frequently required on the interior of vessels due to the structure of ships and the nature of their construction. Workers who worked in open areas, such as the steel cutting and outfitting preparation areas, were exposed to much smaller manganese concentrations. The GM value of 86 samplers of 108.1 μ g/m³ in this study is much smaller than the values of 180 μ g/m³ and 312 μ g/m³ found in the shipbuilding yard studies of Choi et al [15] and Kang et al [16], respectively. In a National Institute for Occupational Safety and Health Hazard Evaluation program, Kiefer et al [17] reported on the personal exposure of welders in a shipbuilding yard involved in stick welding, arc gouging, and flux-cored welding primarily on mild steel, and the manganese results ranged from 240 μ g/m³ to 7,330 μ g/m³. Bellido-Milla et al [18] studied welding fume exposure in a shipbuilding yard in Spain. They collected 166 personal samples and 14 area samples over a 3-month period at various locations in the facility. The mean value for manganese ranged from nondetectable to 3,890 µg/m³, and the majority of samples exceeded the TLV for manganese. The manganese concentration range of this study was similar to that found in our study (3.6–3,141.8 µg/m³). Ellingsen et al [19] reported on exposure of welders to manganese from a shipbuilding yard and a plant that manufactured machinery. The GM of all the samples (n = 188) for manganese was 97 µg/m³ (range, 3–4,620 µg/m³).

Even though the concentration of manganese that welders are exposed to in shipbuilding yards depends on welding methods, with or without the use of fume extractors or efficient ventilation systems, this concentration has been decreasing lately. However, many samples exceeded the occupational exposure limits (i.e., ACGIH's TLV and MoEL's OES). Of all the samples in our study, 67.4% exceeded the TLV for inhalable manganese.

The slope of the plot of the inhalable concentrations measured using impactor samplers relative to the total concentrations measured using 37-mm cassette samplers was not significantly different from 1.0, and there was a small but significant intercept in the model. The overall mean ratio of total to inhalable concentration was 0.59, suggesting that the total mass was substantially lower than the inhalable fraction. Dufresne et al [20] reported that eight-stage impactor sampler has more collection efficiency than the 37-mm cassette sampler for beryllium aerosol in the magnesium and aluminum transformation industry.

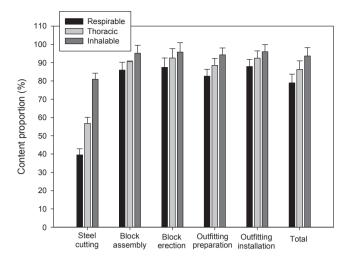
It has long been recognized that the regional pattern of particle deposition in the respiratory tract affects the pathogenic potential of inhaled aerosols. Sampling the total air concentration of particulate matter provides a crude estimate of exposure that may not be correlated with health effects if the risk is associated only with those particles that may enter the thorax or penetrate beyond the ciliated airways. Although controversial, many studies suggest that neurological impairments are associated with manganese exposure [1,2,9,10]. In our study, the respirable mass concentration content of all size fractions of all work areas except for the steel cutting work area exceeded 85.0%. In addition, the range (0.21–0.31 μ m) of mass

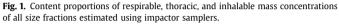
Table 5

Airborne manganese mass concentrations of all size fractions and MMADs by work area using eight-stage impactor samplers placed in breathing zones of workers

Facility	Work area	п	GM (μg/m ³)	GSD	Range ($\mu g/m^3$)	MMAD (µm) AM (SD)
Shipbuilding yard	Steel cutting Block assembly Block erection Outfitting preparation Outfitting installation	10 32 21 7 16	109.5 323.0 193.2 55.8 186.0	3.4 4.4 5.2 3.7 3.9	9.1–571.2 4.2–2,467.6 6.8–3,141.8 3.6–165.2 16.4–1,862.1	15.31 (2.12) 0.22 (0.05) 0.23 (0.06) 0.31 (0.03) 0.21 (0.03)
Total		86	196.5	4.6	3.6-3,141.8	0.36 (0.25)

AM, arithmetic mean; GM, geometric mean; GSD, geometric standard deviation; MMAD, mass median aerodynamic diameter; n, number of samples; SD, standard deviation.





median aerodynamic diameter in those areas indicated that the most significant mass of particulates was in the fine size range and was similar to the range (0.149–0.4 μ m) of mass median aerodynamic diameter for gas metal arc welding in other studies [21]. Based on optical microscopy, Bellido-Milla et al [18] reported that about 45% of the welding fumes in shipbuilding yards are < 1 μ m in size. The ACGIH currently presents the limit for manganese as 20 μ g/m³ for respirable dust based on neurobehavioral and neuropsychological changes [8]. The percentage of impactor samples that exceeded the ACGIH's TLV for manganese as respirable mass was 90.7%. Therefore, we think that exposure to manganese from welding fumes in shipbuilding yards has more adverse health effects than exposure to manganese from any other sources, such as manganese alloy and nonferrous alloy manufacturing.

In the shipbuilding yard work areas in our study, manganese concentrations during many of the welding tasks exceeded the actual OES of the MoEL in Republic of Korea (1,000 μ g/m³) or the ACGIH's TLV (100 μ g/m³ as inhalable mass). More than 90% of samples as respirable mass exceeded the ACGIH's TLV (20 μ g/m³ as respirable mass). Even though total (37-mm cassette) measurements detected lower manganese concentrations when compared

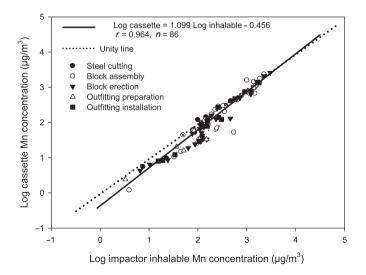


Fig. 2. Airborne manganese concentration measured using 37-mm cassette samplers relative to the inhalable fraction estimated using impactor samplers.

with the measurements with inhalable aerosol (cascade impactor sampler), the slope between the two sampling methods was not significantly different from 1.0. The data analyzed here by characterizing size-selective mass concentrations indicate that the manganese-containing particles inhaled by welders in shipbuilding yards could mostly be of respirable particle size.

The level of manganese in welding fume could be affected by welding conditions, such as arc current or voltage, welding speed, and the characteristics of the welding stick, such as manganese content of the welding stick and the amount of the stick used per shift. However, we did not obtain adequate information on those kinds of welding conditions and characteristics. Despite this limitation of our study, we thought that our results could reflect the concentration of manganese that welders in shipbuilding yards are exposed to.

Conflicts of interest

All contributing authors declare no conflicts of interest.

References

- Flymn MR, Susi P. Neurological risks associated with manganese exposure from welding operations: a literature review. Int J Hyg Environ Health 2009;212:459–69.
- [2] Roels HA, Bowler RM, Kim Y, Claus Henn B, Mergler D, Hoet P, Gocheva VV, Bellinger DC, Wright RO, Harris MG, Chang Y, Bouchard MF, Riojas-Rodriguez H, Menezes-Filho JA, Téllez-Rojo MM. Manganese exposure and cognitive deficits: a growing concern for manganese neurotoxicity. Neurotoxicology 2012;33:872–80.
- [3] Kim YH, Lee JH, Yoon CS. Revision study for occupational exposure limit for chemicals: manganese. Seoul (Republic of Korea): Korea Ministry of Employment and Labor (MoEL); 2006.
- [4] Occupational Safety and Health Administration. Table Z-1 limits for air contaminants [Internet]. 2015 [cited 2015 Apr 10]. Available from: http://www. osha.gov/pls/owasweb/owadisp.showdocument?p_table=standards&p_id= 9992.
- [5] Korea Ministry of Employment and Labor (MoEL). Occupational exposure limits for chemicals and physical agents: MoEL notice 2013–38. Seoul (Republic of Korea): MoEL; 2013.
- [6] National Institute for Occupational Safety and Health (NIOSH). NIOSH pocket guide to chemical hazards. Pub. No. 2005-149. Cincinnati (OH): DHHS (NIOSH); 2005
- [7] American Conference of Governmental Industrial Hygienists (ACGIH). Documentation of the threshold limit values and biological exposure indices. 7th ed. Cincinnati (OH): ACGIH; 2001.
- [8] American Conference of Governmental Industrial Hygienists (ACGIH). TLVs and BEIs based on the documentation of the threshold limit values and biological exposure indices. Cincinnati (OH): ACGIH; 2015.
- [9] Bowler RM, Gysens S, Diamond E, Nakagawa S, Drezgic M, Roels HA. Manganese exposure: neuropsychological and neurological symptoms and effects in welders. Neurotox 2006;27:315–26.
- [10] Bowler RM, Nakagawa S, Drezgic M, Roels HA, Park RM, Diamond E, Mergler D, Bouchard M, Bowler RP, Koller W. Sequelae of fume exposure in confined space welding: a neurological and neuropsychological case series. Neurotox 2007;28:298–311.
- [11] National Institute for Occupational Safety and Health (NIOSH). NIOSH analytical method 7300: elements by ICP [Internet]. 2015 [cited 2015 Apr 10]. Available from: http://www.cdc.gov/niosh/docs/2003-154/method-e.html.
- [12] Lippman M. Rationale for particle size-selective aerosol sampling. In: Vincent JH (Ed.). Particle size-selective sampling for particulate air contaminants. Cincinnati (OH): ACGIH; 1999.
- [13] Hinds WC. Data analysis. In: Lodge JP, Chan TL (Eds.). Cascade impactor sampling and data analysis. Akron (OH): American Industrial Hygiene Association; 1986.
- [14] Hornung RW, Reed LD. Estimation of average concentration in the presence of nondetectable values. Appl Occup Environ Hyg 1990;5:46–51.
- [15] Choi HC, Kim KY, An SH, Park WM, Kim SJ, Lee YJ, Cheong KC. Airborne concentrations of welding fume and metals of workers exposed to welding fume. Korean Ind Hyg Assoc J 1999;9:56–72.
- [16] Kang YS, Shin JK, Lee SK, Yoon CS, Lim MH, Park MC, Sim SH. An evaluation on airborne particulate and its components in the welding workplace for ship construction industry. J Korean Soc Occup Environ Hyg 2007;17:245–53.
- [17] Kiefer M, Trout D, Wallace ME. Health hazard evaluation: Avondale shipyards, HETA-97-0260-2716 [Internet]. 2015 [cited 2015 Apr 10]. Available from: http://www.cdc.gov/niosh/nioshtic-2/20000031.html.

- [18] Bellido-Milla D, Hernandez-Artiga MP, Hidalgo-Hidalgo de Cisneros JL, Munoz-Leyva JA. Analytical study of hygiene hazards involved in naval industry welding process. App Occup Environ Hyg 1995;10:921–6.
 [19] Ellingsen DG, Dubeikovskaya L, Dahl K, Chashchin M, Chashchin V, Zibarev E,
- [19] Ellingsen DG, Dubeikovskaya L, Dahl K, Chashchin M, Chashchin V, Zibarev E, Thomassen Y. Air exposure assessment and biological monitoring of manganese and other major welding fume components in welders. J Environ Monit 2006;8:1078–86.
- [20] Dufresne A, Dion C, Viau S, Cloutier Y, Perrault G. Beryllium aerosol characteristics in the magnesium and aluminum transformation industry in Quebec: a comparison of four different sampling methodologies. J Occup Environ Hyg 2009;6:687–97.
- [21] Taube F. Review: manganese in occupational arc welding fumes-aspects on physiochemical properties, with focus on solubility. Ann Occup Hyg 2013;57: 6–25.