

Computing the Refined Compression Field Theory

A. M. Hernández-Díaz^{1),*}, and M. D. García-Román²⁾

(Received December 3, 2015, Accepted March 31, 2016, Published online May 19, 2016)

Abstract: In recent years, some modifications were introduced in the stress-strain relationship of the steel in order to develop a more efficient shear model for reinforced concrete members. The last contribution in this sense corresponding to the Refined Compression Field Theory (RCFT, 2009); this theory proposed a steel constitutive model that has account the tension stiffening area prescribed by technical codes, what simplifies all the design process. However, under certain design conditions supported by such codes, the RCFT model does not provide a real (non-complex) solution for the steel yield strain when the prescribed tension stiffening area is considered; then the load-strain response cannot be computed. In this technical note, the tension stiffening area is fixed in order to guarantee the application of the embedded steel constitutive model for all the standard design range.

Keywords: reinforced concrete, compression field theories, steel constitutive model, tension stiffening area, solvability.

1. Introduction

The design and analysis of reinforced concrete members subjected to shear may be performed taking into consideration different strategies reported in the literature, among several others (ASCE-ACE Committee 445 on Shear and Torsion 1998; Hernández-Díaz and Gil-Martín 2012; Jeong and Kim 2014; Mofidi and Chaallal 2014). One of the most widely known is the so-called Modified Compression Field Theory (MCFT) (Vecchio and Collins 1986). In the MCFT, the stress-strain relationship for the steel reinforcement is assumed to be elastic-perfectly plastic, being the Young's modulus constant up to the yield strength (f_v) and then zero upon yielding at the crack location. To allow new increments of shear force, MCFT introduces the notion of local shear stress, and as a consequence, requires the check of equilibrium conditions for local shear stresses at the crack location in order to ensure that the steel stress does not exceed the steel yield strength.

A few years ago, Gil-Martín et al. (2009) proposed a new steel constitutive model leading to the Refined Compression Field Theory (RCFT). In the line of a few other shear theories, such as the Rotating Angle-Softened Truss Model (RA-STM, Belarbi and Hsu 1994), the RCFT proposes a stress–strain relationship for the reinforcing bars stiffened by

¹⁾Department of Civil Engineering, Universidad Católica de Murcia (UCAM), Campus de Los Jerónimos, 30107 Murcia, Spain.

*Corresponding Author; E-mail: amhd83@gmail.com ²⁾Department of Civil Engineering, University of La Laguna, Campus de Anchieta,

38271 Santa Cruz de Tenerife, Spain.

Copyright © The Author(s) 2016. This article is published with open access at Springerlink.com

concrete ("embedded bar model"); the novelty is that the embedded bar stress-strain relationship is obtained imposing equilibrium on the tension stiffening effect; so new formulation for the steel model would no longer be needed (compared with RA-STM) and the crack check can be avoided (compared with MCFT). According to Gil-Martín et al. (2009), from equilibrium of forces between a cracked section and a generis section (see Fig. 1a), the RCFT predicts the average stress (along the bar between cracks) of an embedded bar as a function of the average strain (i.e., measured on certain length including several cracks):

$$\sigma_{s,av} = \begin{cases} f_y - \frac{A_c}{A_s} \frac{f_{ct}}{1 + \sqrt{3.6M\varepsilon_s}} & \text{if } \varepsilon_s \ge \varepsilon_{max} \\ E_s \varepsilon_s & \text{if } \varepsilon_s < \varepsilon_{max} \end{cases}$$
with
$$\varepsilon_{max} = \frac{f_y}{E_s} - \frac{\frac{f_{ct}}{1 + \sqrt{3.6M\varepsilon_{max}}}}{E_s A_s} A_c \qquad (1)$$

 $M = \frac{A_c}{\sum \phi \pi}$

where
$$\sigma_{s,av}$$
 is the average tensile stress in steel (for longitudinal
or transverse reinforcement), A_s is the cross section of steel bar
(longitudinal or transverse), e_s is the average tensile strain in steel
and concrete, f_{ct} is the tensile strength of concrete, E_s is the elastic
modulus of reinforcement, e_{max} is the apparent yield strain (or
average tensile strain when first yielding occurs at the crack
location, Fig. 1) and A_c is the area of concrete bonded to the bar.
Technical codes (e.g., EHE 2008) usually define A_c as a value
equal to the rectangular area (tributary to and surrounding the
bar) over a distance not exceeding 7.5Ø from the center of the bar
(Fig. 1b), and Ø is the diameter of the bar. Hereafter, we refer to
 A_c as the prescribed tension stiffening area. In Eq. (1) the
embedded bar stress–strain relationship is established for the
concrete tension stiffening model proposed by Bentz (2005).

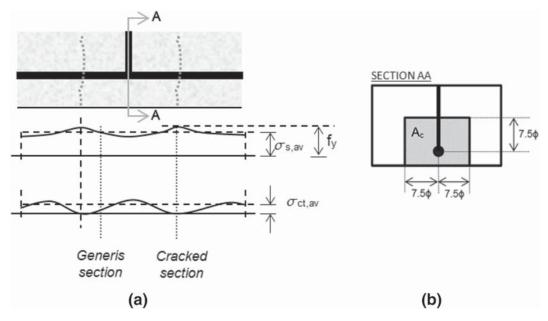


Fig. 1 a Steel embedded bar in tension (adapted from Gil-Martín et al. 2009); b Area A_c of concrete bonded to the bar (according to EHE-08).

Numerical results obtained from RCFT for different tested specimens (Gil-Martín et al. 2009; Palermo et al. 2013) show a better fitting of the experimental results, in particular near the peak point in the shear response curve, where the MCFT significantly deviates from the experimental evidences. Nevertheless, it can be proved that when the prescribed tension stiffening area (A_c) is adopted, for certain specimens (specifically those with high values of the ratio f_{ct}/ρ , being ρ the reinforcement ratio) it is not possible to obtain a positive real solution for the apparent yield strain (ε_{max}) defined in Eq. (1). If all terms in the expression of the apparent yield strain are moved to the right hand side, the following function *G* is obtained:

$$\varepsilon_{max} = \frac{f_y}{E_s} - \frac{\frac{f_{ct}}{1+\sqrt{3.6M}\,\varepsilon_{max}}}{E_s A_s} A'_c \to G[f_{ct}, \varepsilon_{max}]$$
$$= (\varepsilon_y - \varepsilon_{max}) - \frac{\frac{A'_c f_{ct}}{1+\sqrt{3.6M}\,\varepsilon_{max}}}{E_s A_s}$$
(2)

where ε_y is the strain corresponding to f_y (i.e., $\varepsilon_y = f_y/E_s$). A new variable, A'_c , has been introduced in Eq. (2) in order to discuss the solvability of this equation in terms of the ratio A'_c/A_c . To illustrate the effect of the tension stiffening area in the solvability of the RCFT model, the top longitudinal reinforcement of a beam (specimen H75/2) tested in shear by Cladera in 2002 has been considered. The top longitudinal bar diameter is 8 mm, the side cover is 25 mm, the prescribed tension stiffening area (according to EHE) is 9025 mm², the tensile strength of concrete (f_{ct}) is 4.5 MPa and the yield stress of steel (f_y) is 530 MPa. The function G [f_{ct} , ε_{max}] has been represented in Fig. 2 for different values of A'_c , resulting in a set of curves. For this specimen, the apparent yield strain (ε_{max}) corresponds to the intersection points of these curves with the abscissa $f_{ct} = 4.50$ MPa.

The interval adopted for the strength f_{ct} in Fig. 2 coincides with the range established for this parameter by EC-2 (2002).

It can be seen that, for high values of A'_c (like $A'_c = 0.7A_c$ and $A'_c = 0.9A_c$), the curve $G[f_{ct}, \varepsilon_{max}] = 0$ presents a knee that breaks the bijection between f_{ct} and ε_{max} (problem of uniqueness), or even, no solutions exists for ε_{max} (problem of existence), as it occurs by taking $A'_c = A_c$ in this specimen. In relation to the problem of uniqueness, by continuity and taking into account that $\varepsilon_{max} = \varepsilon_y$ when $A'_c = 0$ (cf. Gil-Martín et al. 2009), the actual value of ε_{max} is that of the solution closest to the yield strain ε_y , that is, the greatest one of the two positive real solutions of Eq. (2). However, the absence of solution in the steel constitutive model proposed by RCFT indicates that the equilibrium of internal forces along the cracked member (see Fig. 1) is not verified, and therefore, the stress–strain relationship for the steel must be corrected.

2. Fixing the Tension Stiffening Area

Hereafter, assume f_{ct} is a parameter, and abusing the notation, denote also by $G[\varepsilon_{max}, A'_c]$ the above mentioned bivariate function $G[f_{ct}, \varepsilon_{max}]$. In Fig. 3a the function $G[\varepsilon_{max}, A'_c]$ has been represented for three values of A'_c ; this figure shows that the equation $G[\varepsilon_{max}, A'_c] = 0$ ceases to have positive real solutions when the value of A'_c is greater than the one that makes the graphic of G tangent to the positive part of the abscise axis. This turns out to happen when both functions $G[\varepsilon_{max}, A'_c]$ and $G'[\varepsilon_{max}, A'_c]$ vanish simultaneously, where:

$$G'[\varepsilon_{max}, A'_c] = \frac{\sqrt{3.6M A'_c f_{ct}}}{2A_s E_s \left(1 + \sqrt{3.6M \varepsilon_{max}}\right)^2 \sqrt{\varepsilon_{max}}} - 1, \ \varepsilon_{max} > 0$$
(3)

is the derivative of $G[\varepsilon_{max}, A'_c]$. Solving the system of equations $\{G[\varepsilon_{max}, A'_c] = 0, G' \ [\varepsilon_{max}, A'_c] = 0\}$ in the unknowns ε_{max} and A'_c , the positive real solution for the apparent yield strain is

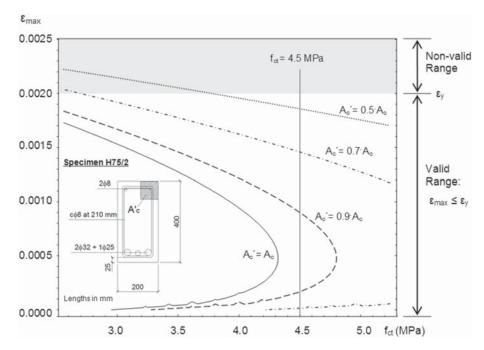


Fig. 2 Specimen H 75/2 (Cladera Bohigas 2002): solvability graphical analysis for apparent yield strain (ε_{max}) in the top longitudinal reinforcement.

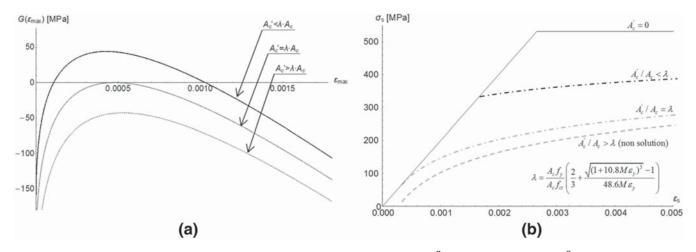


Fig. 3 Parameters of RC section: $f_y = 530$ MPa, $f_{ct} = 4.50$ MPa, $A_s = 50.27$ mm² (1 Ø 8), $A_c = 9025$ mm²: a Function $G[\varepsilon_{max}]$ for different values of A'_c ; the equation $G[\varepsilon_{max}] = 0$ has no positive real solutions when A'_c/A_c is greater than the limit value λ . b Effect of tension stiffening area over the embedded steel behavior model.

$$\varepsilon_{max} = \frac{2 + 10.8M\varepsilon_y - 2\sqrt{1 + 10.8M\varepsilon_y}}{32.4M}$$

and it is solvable only when

$$A_c' = \frac{A_s f_y}{f_{ct}} \left(\frac{2}{3} + \frac{\sqrt{\left(1 + 10.8M\varepsilon_y\right)^3 - 1}}{48.6M\varepsilon_y} \right)$$

This value of A'_c is the greatest one for which $G[\varepsilon_{max}, A'_c] = 0$ has, at least, a positive real solution. Let us denote λ the factor:

$$\lambda = \frac{A_s f_y}{A_c f_{ct}} \left(\frac{2}{3} + \frac{\sqrt{\left(1 + 10.8M\varepsilon_y\right)^3 - 1}}{48.6M\varepsilon_y} \right). \tag{4}$$

In a general sense, the factor λ represents the greatest portion of the tension stiffening area which may be taken in order to preserve the internal equilibrium of forces, in such a way that as concrete participation increases, the steel stress diminishes. According to this consideration, the effect of tension stiffening area over the embedded steel behavior model is illustrated in Fig. 3b for the case of specimen H75/2.

Several studies (Gil-Martín et al. 2009; Palermo et al. 2013; Hernández-Díaz 2012; Palermo et al. 2014) show the convenience of correcting the prescribed tension stiffening area in order to adjustment the shear response of reinforced concrete members, particularly for high shear strains, where the technical codes underestimate the concrete tension stiffening (Gil-Martín et al. 2009; Hernández-Díaz 2012). This strategy only can be performed for those values of A'_c such that $0 \le A'_c/A_c \le \lambda$. In order to display the usefulness of the coefficient λ , a widely validated shear test (Abersman and Conte 1973), *apud* (Collins and Mitchell 1991;

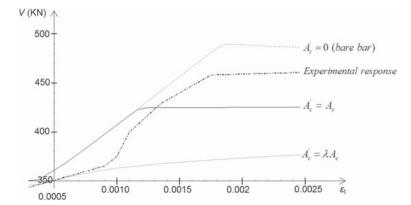


Fig. 4 Prestressed concrete beam CF1 (Abersman and Conte 1973): feasible search domain for the experimental adjustment of the RCFT model. (V shear force; ε_t transverse strain).

Hernández Montes and Gil-Martín 2014), has been considered; to this aim, the load-strain curve of the tested specimen has been predicted using the RCFT under two assumptions: (1) neglecting the contribution of the concrete tension stiffening area surrounding the reinforcement bars (i.e., $A'_c \approx 0$), and (2) considering the limit value of the tension stiffening area established by the coefficient λ . These two curves have been illustrated in Fig. 4 together the experimental shear response obtained in (Abersman and Conte 1973). As shown, the experimental results lie about halfway the shear curve corresponding to the assumption (1) and the limit curve corresponding to the coefficient λ ; in particular, for a low-intermediate range of the shear strain, the limit tension stiffening area proposed in this work coincides approximately with the experimental response. In this sense, the factor λ establishes a feasible (solvable) search domain for the experimental adjustment of RCFT model using metaheuristic methods (cf. Hernández-Díaz 2012), what improves the computational effectiveness of this process.

In the preceding results, the tension-stiffening curve proposed by Bentz has been assumed; however, the formulation of coefficient λ may be adapted to other tension stiffening models proposed in the literature (cf. Vecchio and Collins 1986; Palermo et al. 2013; Stramandinoli et al 2008; Hernández-Montes et al. 2013; Wu and Gilbert 2008) Recently, Hernández-Montes et al. (2013) proposed a tension stiffening curve, based on EC-2 formulation, which takes into account both the reinforcement ratio and the mechanic characteristics of the involved materials. Such expression is only valid until the reinforcement reaches the yield strain (ε_{yx}) at any crack location. Once more, the apparent yield strain (ε_{max}) may be obtained from internal equilibrium; in this case, the above-defined function *G* adopts the following expression (see Eq. (13) at Carbonell-Márquez et al. 2014):

$$G[\varepsilon_{max}, \rho_{eff}] = (\varepsilon_y - \varepsilon_{max}) - \frac{\sqrt{\left(\frac{\rho_{eff}}{2} E_s \varepsilon_{max}\right)^2 + f_{ct}^2 \left(1 + n\rho_{eff}\right)} - \frac{\rho_{eff}}{2} E_s \varepsilon_{max}}{E_s \rho_{eff}}$$
(5)

where $n = E_s/E_c$ and ρ_{eff} is the effective reinforcement ratio $(\rho_{eff} = A_s/A'_c)$. Equation (5) represents a monotonically

decreasing function over the whole strain domain; therefore, in this case the value of A'_c must be only constrained in order to avoid values of ε_{max} lower than the average strain ε_{ct} corresponding to the concrete tensile strength (f_{ct}), then the expression of coefficient λ is given by:

$$\lambda = \frac{\rho_{eff}}{2} \left(\frac{\sqrt{f_{ct}^2 n^2 - 4f_y(f_{ct}n - f_y)}}{f_{ct}} - n \right) \tag{6}$$

3. Conclusions

A practical relationship is obtained between the reinforcement area (A_s) , the tensile concrete strength (f_{ct}) and the yield stress (f_y) for a given value of the tension stiffening area (A_c) . These four parameters are not independent, and three of them constrain the fourth one in order to preserve the internal equilibrium of a cracked member. Therefore, such relation must be satisfied in order to make operative the embedded steel constitutive model for every reinforced concrete section. Finally, this result is extensive to every structural system involving cracked embedded reinforcing bars.

Open Access

This article is distributed under the terms of the Creative Commons Attribution 4.0 International License (http:// creativecommons.org/licenses/by/4.0/), which permits unrestricted use, distribution, and reproduction in any medium, provided you give appropriate credit to the original author(s) and the source, provide a link to the Creative Commons license, and indicate if changes were made.

References

Abersman, B., Conte, D. F (1973) *The design and testing to failure of a prestressed concrete beam loaded in flexure and shear*, BASc thesis, Department of Civil Engineering, University of Toronto, Canada.

146 International Journal of Concrete Structures and Materials (Vol.10, No.2, June 2016)

- ASCE-ACE Committee 445 on Shear and Torsion. (1998). Recent approaches to shear design of structural concrete. *Journal of Structural Engineering*, 124(12), 1375–1416.
- Belarbi, A., & Hsu, T. T. C. (1994). Constitutive laws of concrete in tension and reinforcing bars stiffened by concrete. *ACI Structural Journal*, 91(4), 465–474.
- Bentz, E. C. (2005). Explaining the riddle of tension stiffening models for shear panel experiments. ASCE Journal of Structural Engineering, 131(9), 1422–1425.
- Carbonell-Márquez, Juan F., Gil-Martín, Luisa M., Fernández-Ruíz, M. Alejandro, & Hernández-Montes, E. (2014). Effective area in tension stiffening of reinforced concrete piles subjected to flexure according to Eurocode 2. *Engineering Structures*, 76, 62–74.
- Cladera Bohigas, A. (2002) Shear Design of Reinforced High-Strength Concrete Beams, Ph.D. Dissertation, Technical University of Catalonia, Barcelona, Spain.
- Collins, M. P., & Mitchell, D. (1991). *Prestressed concrete structures*. Upper Saddle River, NJ: Prentice Hall.
- EC-2 (2002), *Eurocode*. *Design of concrete structures—part 1*, Brussels, Belgium.
- EHE. (2008). *Instrucción de Hormigón Estructural*. Spain: Ministerio de Fomento, Gobierno de España.
- Gil-Martín, L. M., Hernández-Montes, E., Aschheim, M., & Pantazopoulou, S. (2009). Refinements to compression field theory, with application to wall-type structures, *ACI Special publication*, 265, 123–142.
- Hernández Montes, E., & Gil-Martín, L. M. (2014). Hormigón armado y pretensado. Concreto reforzado y preesforzado. Madrid, Spain: Colegio de Ingenieros de Caminos, Canales y Puertos.
- Hernández-Díaz, A. M. (2012) Revisión de las Teorías de Campo de Compresiones en Hormigón Estructural, Ph.D. Dissertation, University of Granada, Granada, Spain.
- Hernández-Díaz, A. M., & Gil-Martín, L. M. (2012). Analysis of the equal principal angles assumption in the shear design

of reinforced concrete members. *Engineering Structures*, 42, 95–105.

- Hernández-Montes, E., Cesetti, A., & Gil-Martín, L. M. (2013). Discussion of "An efficient tension-stiffening model for nonlinear analysis of reinforced concrete members", by Renata S.B. Stramandinoli, Henriette L. La Rovere. *Engineering Structures*, 48, 763–764.
- Jeong, J.-P., & Kim, W. (2014). Shear resistant mechanism into base components: Beam action and arch action in shearcritical RC members. *International Journal of Concrete Structures and Materials*, 8(1), 1–14.
- Mofidi, A., & Chaallal, O. (2014). Tests and design provisions for reinforced-concrete beams strengthened in shear using FRP sheets and strips. *International Journal of Concrete Structures and Materials*, 8(2), 117–128.
- Palermo, M., Gil-Martín, L. M., Hernández-Montes, E., & Aschheim, M. (2014). Refined compression field theory for plastered straw bale walls. *Construction and Building Materials*, 58, 101–110.
- Palermo, M., Gil-Martín, L. M., Trombetti, T., & Hernández-Montes, E. (2013). In-plane shear behaviour of thin low reinforced concrete panels for earthquake reconstruction. *Materials and Structures*, 46(5), 841–856.
- Stramandinoli, Renata S. B., Rovere, La, & Henriette, L. (2008). An efficient tension-stiffening model for nonlinear analysis of reinforced concrete members. *Engineering Structures*, 30(7), 2069–2080.
- Vecchio, F. J., & Collins, M. P. (1986). The modified compression field theory for reinforced concrete elements subjected to shear. ACI Journal, 83(2), 219–231.
- Wu, H. Q., Gilbert, R. I. (2008) An experimental study of tension stiffening in reinforced concrete members under shortterm and long-term loads. UNICIV REPORT No. R-449, University of New South Wales, Australia.