http://dx.doi.org/10.7236/JIWIT.2012.12.3.179 JIWIT 2012-3-23

# 멀티홈드 노드의 MIPv4/MIPv6 이동성 시뮬레이션 모델

## MIPv4/MIPv6 Mobility Simulation Model of the Multihomed Node

## 장효뢰<sup>\*</sup>, 왕야<sup>\*</sup>, 기장근<sup>\*\*</sup>, 이규대<sup>\*\*\*</sup>

## Xiaolei Zhang, Ye Wang, Jang-Geun Ki, Kyu-Tae Lee

**요 약** 차세대 무선망에서는 이동 사용자들이 언제 어디서나 원하는 임의의 망을 통해 서비스를 제공받을 것을 기 대하기 때문에 복수개의 망 인터페이스를 장착한 멀티홈드 호스트에 관한 연구가 최근 활발히 진행되고 있다. 본 논 문에서는 802.16e WiMAX 망과 IEEE 802.11 WLAN 망에서 MIPv4 뿐만 아니라 MIPv6 기능도 지원하는 멀티홈드 노드의 이동성 지원 시뮬레이션 모델을 개발하였다. 개발된 모델은 Mobile IP 기능과 함께 핸드오버 발생시 망 선택 전략에 따라 디폴트 액세스 망을 선택할 수 있는 기능을 제공한다. 이러한 망 선택 기능은 노드의 이동시 수신되는 RA(Router Advertisement) 메시지와 이를 수신하는 인터페이스 정보를 인터페이스 종류에 따른 순서 리스트로 관리함 으로써 이루어진다. 개발된 모델의 동작을 검증하기 위해 다양한 시뮬레이션 시나리오에 적용하였으며, 분석 결과를 제시하였다.

Abstract Nowadays, the multihomed host equipped with multiple network interfaces has been interested research in next generation wireless network, because the mobile users expect that they can be able to access services not only anywhere, at any time and from any network but also simultaneously. This paper addresses the mobility simulation model of the multihomed node for supporting MIPv4 and MIPv6 function in an interworking of Worldwide Interoperability for Microwave Access (WiMAX) and IEEE 802.11 WLAN. The multihomed node with two air interfaces has been developed based on WiMAX and WLAN workstation node model in simulation software. The main point of the developed model is to support both MIPv4 and MIPv6 function, and provide network selection policy for the multihomed node between WiMAX and WLAN network. Based on the received Router Advertisement along with the interface number, we can manage the access interfaces in ordered list to make handover decision while the multihomed node is moving. In the end of this paper, the simulation scenarios and results are shown for testing MIPv4 and MIPv6 function.

Key Words: MIP, multihomed host, WiMAX, WLAN

## I. Introduction

As the exponential growth of wireless communications, it is well accepted that next generation wireless networks will be heterogeneous, providing users of multi-interface devices the ability to roam between different access networks. To be worth mentioning, the increasing popularity of Wireless Local Area Network (WLAN) enabled devices that will integrate WLAN and cellular wide area data network

<sup>\*</sup>준회원, 공주대학교 대학원 정보통신공학과 \*\*종신회원, 공주대학교 전기전자제어공학부 교수(교신저자) \*\*\*종신회원, 공주대학교 정보통신공학부 교수 접수일자 2012.05.01, 수정일자 2012.06.12 게재확정일자 2012.06.18

Received: 1 May, 2012, Revised: 12 June, 2012 Accepted: 18 June, 2012 \*\*Corresponding Author: kjg@kongju.ac.kr Div. of Electrical, Electronic, and Control Engineering, Kongju National University, Korea

technologies such as Worldwide Interoperability for Microwave Access (WiMAX) or Long Term Evolution (LTE) with support for vertical handoffs between the different access networks.<sup>[1]</sup> By using the multihomed device, mobile users will be able to experience ubiquitous data services and very high data rates across heterogeneous networks by using WLANs as a complementary technology for next generation cellular data networks, while providing the end user with a seamless experience.<sup>[2]</sup>

WiMAX Forum<sup>[3]</sup> believes that Mobile WiMAX (IEEE 802.16e–2005) services will complement existing and future broadband technologies such as WiFi, because both of WLAN and WiMAX aim to providing ubiquitous low cost broadband wireless internet access. WLAN offers high data rates of 54 Mbps within a 100m range mostly used within buildings whereas WiMAX offers high bandwidth 70 Mbps wireless back haul in a 5 km range generally covering a large outdoor environment.

Even though the prospects of integrating WiMAX and WiFi look good in future, it should be noted that, at the time of this writing, the main problem for WiMAX and WiFi is IPv6 is available only on WiFi and virtual interfaces, but not on the cellular interface (e.g., WiMAX interface).<sup>[4]</sup> Therefore, to provide MIPv6 mobility function in both WiMAX and WLAN becomes more and more significant in our further study.

Some case studies on multihomed mobile IPv6 have been done in some papers. In Karl Andersson et al.<sup>[5]</sup>, the authors provided network selection and handover timing with multihomed MIPv6 by using Round-Trip Times (RTT) and RTT jitter values. The simulation results showed the multihomed MIPv6 made good soft handover. Deguang Le et al.<sup>[6]</sup> evaluated MIPv6 performance only in WLAN network with wlan\_wkstn\_adv and wlan\_server\_adv model. A proposal extending Mobile IPv6 with multihoming functionality is described in Ahlund, C. et al.<sup>[7]</sup>. In this paper, the authors described Mobile IPv6 can be extended to handle port-based multihoming by

modifying the Binding Update header. The research work in S.D.Adeniji et al.<sup>[8]</sup> described a basic concept of IPv6 multihoming models and policy based routing management. The paper also proposed one interface selection scheme in a multihoming environment according to the policy decision.

In contrast with our previous work<sup>[9]</sup> that supports MIPv4 only, our main job in this paper creates a MIPv4/MIPv6 multihomed node model based on wimax\_ss\_wkstn\_adv and wlan\_wkstn\_adv node model in OPNET<sup>[10]</sup>. The OPNET original C code in our simulation has been modified to achieve two final goals, one is to support MIPv6 function, and the other is to provide the network interface managing algorithm for supporting the network selection policy in WiMAX and WLAN network. In our network interface managing algorithm, we bind the RA (Router Advertisement) message together with the received interface number into the ordered list in IP layer whenever the RA is received. By comparing the interface numbers, IP layer determines the default network interface. For our network selection policy, the multihomed node always prefers WLAN over WiMAX while in overlapping area between WiMAX and WLAN network.

The rest of the paper is organized as follows. In the following section, our proposed architecture technologies are briefly reviewed and studied. Section III describes the system model and network selection policy in OPNET. Then the simulated results are shown and analyzed in Section IV. Finally, conclusions and some recommendations for future work are given in Section V.

## II. Overview of Network Technologies

### 1. IEEE 802.16e Mobile WiMAX

The IEEE 802.16e standard<sup>[3]</sup> is a technology proposed to offer wireless access to network stations in a metropolitan area environment. These networks are designed to operate at high data rates and to deal with

several applications, resulting in different types of traffic profiles and demands. The motivation is to one day provide last mile broadband wireless access to the general population, it is seeking to implement a single standard for fixed broadband wireless access and mobility with high scalability and a low cost of deployment.

## 2. IEEE 802.11 Wireless LAN

IEEE 802.11 Wireless LAN<sup>[11,12]</sup> is a flexible data communication system implemented as an extension to or as an alternative for a wired LAN within a building or campus using wireless radio technology. In WLAN it combines data connectivity with user mobility, through simplified configuration, and enable moveable LANs, which allows users to take advantage of the flexibility, convenience and portability that WLAN can provide.

#### 3. Differences between MIPv4 and MIPv6

In order to better understand the simulation performance between MIPv4 and MIPv6 network, according to the IETF RFC 3344 and RFC 6275<sup>[13,14]</sup> document, the main differences between MIPv4 and MIPv6 are summarized in Table 1.

표 1. MIPv4와 MIPv6 비교	
Table 1. Comparison between MIPv4 an	d MIPv6.

Compared Items	Mobile IPv4	Mobile IPv6
Foreign Agent	YES	NO
Care-of address	FA CoA	Co-located CoA (no need for FA)
MN-CN communication	Triangular routing	Route optimization
Packet tunnel during route optimization	Require packet tunneling between MN and CN	Forward packets with no tunneling
HA involves route optimization	YES	NO

## III. System Model and Network Selection Policy

#### 1. System Model

The multihomed node model has been developed for MIPv4/MIPv6 mobility simulation in WiMAX and WLAN network. The developed node model has the structure shown in Figure 1, in which there are two WiMAX and WLAN interfaces. In Figure 1, in the protocol stack of the multihomed model, the network interface selection algorithm is implemented in IP layer to determine the one of interfaces through which higher layer transmits packets while the handover happens.

For testing MIPv4 and MIPv6 function, the multihomed node runs in the interworking of WiMAX and WLAN network, as shown in Figure 2.

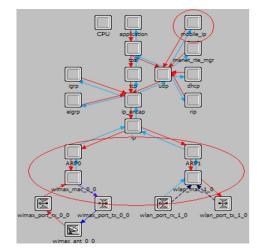
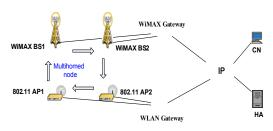


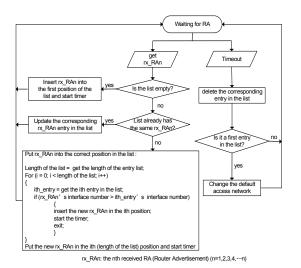
그림 1. 멀티홈드 노드 모델 Fig. 1. Multihomed node model

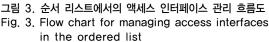


- 그림 2. 멀티홈드 노드 시험망 구조
- Fig. 2. Multihomed node testing network Architecture

#### 2. Network Selection Policy

In our multihomed node model, it has equipped two access interfaces. Whenever handover happens between WiMAX and WLAN, the IP layer should decide through which interface the higher data packet should be transmitted. In order to distinguish the multiple interfaces, we bind the received RA (Router Advertisement) message together with the received interface number into the ordered list. By comparing the interface number of the received RA, the network access interfaces can be efficiently managed in the ordered list, which is illustrated in Figure 3. Hereafter, the flow chart of the ordered list for WiMAX and WLAN is described.





In Figure 3, there are two cases for the multihomed node:

Case 1: when the multihomed node receives rx\_RA.

- After receiving rx\_RA, check whether the list is empty or not.
- If it is empty, insert the rx\_RA in the first position of the list, and then start timer.
- Or else, check the list already has the same rx\_RA or not. If yes, just restart the timer of the corresponding rx\_RA\_entry in the list. If no, it is

the different rx\_RA we got. By comparing the rx\_interface number of the new rx\_RA with the rx\_interface number of each entry in the list, find out the correct position and put this new rx\_RA into the correct position in the ordered list.

Case 2: when timeout is occurred.

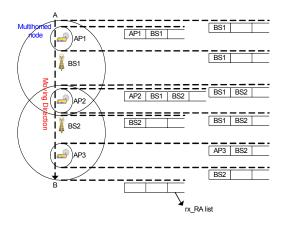
- Deletes the corresponding entry in the ordered list
- If this entry is the first entry, it means the default access network should be changed.

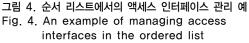
It is worth highlighting that one of the conditions in Figure 3, whether the list already has the same rx\_RA or not, can be decided in IP layer of the multihomed node. For instance, Mobile Node in MIPv6 network obtains its Care-of-Address by receiving Router Advertisement message. From the receipt of the Router Advertisement message, the mobile node determines that it has connected to a foreign link because the router advertisement contains a new network prefix. Hence, according to this receiving network prefix, IP layer will determine if this received RA is the same as previously received RA or not.

The multihomed node can be attached to multiple networks simultaneously (WiMAX/WLAN) while staying in the overlapping area between WiMAX and WLAN network. In general network design, the multihomed node will, by default, choose any one from the list of available interfaces. However, in our designed network selection policy, it is worth highlighting that the first entry is always the default access network in the ordered list. Note that the default network connection policy will always prefer WLAN over WiMAX in our design, which can be seen in the following Figure 4.

In order to better understanding this network selection policy, an example of how to manage the access interface in ordered list is shown in Figure 4. Note that in Figure 4, we assume that the multihomed node (MN) is moving from point A to point B throughout the entire WiMAX and WLAN network. The right side of Figure 4 is the updated rx\_RA list.

- Put the first BS1\_RA in the ordered list.
- When getting the new RA from AP1, compare AP1\_RA with BS1\_RA, then put AP1\_RA in the first position. Then change to WLAN network. Even though BS1\_RA timeout has not occurred, we prefer the WLAN over WiMAX, so it should be changed.
- When MN moves out of WLAN, the AP1\_entry would be deleted because of AP1\_RA timeout and the default access network becomes WiMAX BS1 network again.
- When the MN gets into the overlapped area of BS1 and BS2, BS2\_RA is attached after BS1\_RA in the list.
- When the MN arrives at the overlapped region of AP2, BS1 and BS2, AP2\_RA will be inserted as a first entry in the list because WLAN is preferred over WiMAX. The default access network becomes WLAN AP2.
- When the MN continues to move to point B, entry AP2 and BS1 will be deleted in order from the list.
- Finally, when the MN moves out of BS2, the rx\_RA for BS2 would be deleted.





The part of network selection policy code also has been shown in Figure 5. From Figure 5, it can be seen that the user policy to choose the preferred interface is WLAN first, and then choose the WiMAX interface according to the interface index value. The code for obtaining the received interface index which was set in the ARP layer is shown in Figure 6. We modified the ARP layer code to add intf\_recvd\_index field information in ICI packet format. When IP layer gets the packet from ARP layer, it will parse this packet to get the intf\_recvd\_index value in this ICI field.



### 그림 5. 망 선택 정책 코드 Fig. 5. Network Selection Policy code

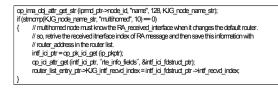


그림 6. RA를 수신한 인터페이스 번호 얻는 코드 Fig. 6. Code for obtaining the Rx Interface Index through which the RA was received

#### IV. Simulation Results

In order to verify that our developed multihomed node can support both MIPv4 and MIPv6 mobility functions, we create two BSs (Base Station) in WiMAX and two APs (Access Point) in WLAN as shown in Figure 2. The multihomed node starts moving from WiMAX network, and then goes through the WLAN network.

There are two scenarios included in our simulation, one is for MIPv4, and the other is for MIPv6. In both simulation scenarios, the UDP application traffic has been used for testing MIPv4 and MIPv6 functions. In MIPv4 simulation results, Figure 7a shows that, the UDP traffic received performs similar with the UDP traffic sent, but still some packets losses are presented in Figure 7a when access interface is changed between WiMAX and WiMAX, WiMAX and WLAN, and WLAN and WLAN. In Figure 7b, when multihomed node changes network connection from WiMAX to WLAN, the data transmission also changes with the transition from WiMAX to WLAN. In Figure 7c, the WiMAX serving BS ID and WLAN AP connectively numbers identifies the current attachment to which the multihomed node is connected.

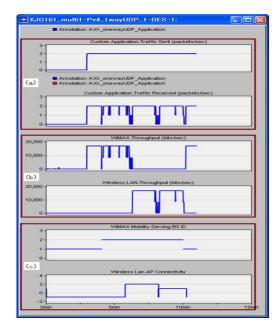


그림 7. MIPv4 망에서 WiMAX와 WLAN 핸드오버 Fig. 7. Handover in WiMAX and WLAN in MIPv4 network

In MIPv6 simulation results, Figure 8a depicts the UDP traffics are almost all received comparing with the MIPv4 case, but still experiences a few packet losses during handover period in WiMAX and WLAN network. In Figure 8b, the transmission of data packets through the WLAN interface starts after handover from WiMAX to WLAN has happened. Both WiMAX throughput and WLAN throughput in MIPv6 show better performance than the throughput in MIPv4

network. In Figure 8c, the numbers of BS ID and AP present the points of the attachment, which are changed as the BS1, BS2, AP2, and AP1.

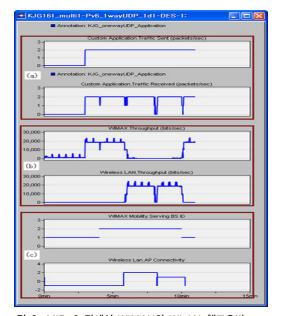


그림 8. MIPv6 망에서 WiMAX와 WLAN 핸드오버 Fig. 8. Handover in WiMAX and WLAN in MIPv6 network

Figure 9 shows the comparison of tunneled traffic sent/received in both MIPv4 and MIPv6. The Figure 9a shows the tunneled traffic has been sent and received without any loss in MIPv4 network. The detailed tunneled traffic sent/received in MIPv4 can be seen in Figure 10.

With the change of the attachment point, the Home Agent sends tunneled traffic to each BSs and FAs during the simulation time. In other words, while the multihomed node is moving from WiMAX to WLAN, MIP tunneled traffic is received continuously by BS1, BS2, FA2, and FA1 in consecutive order. However, in Figure 9b, because the MIPv6 route optimization is utilized, most of MIPv6 traffic is sent and received without tunneling.

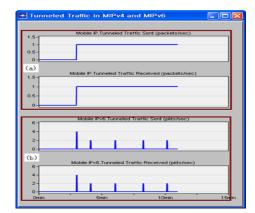


그림 9. MIPv4/MIPv6망의 송수신 터널통과 트래픽 Fig. 9. Tunneled Traffic sent/received in MIPv4/ MIPv6 network.

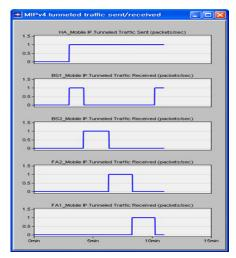


그림 10. MIPv4 터널통과 송수신 트래픽 Fig. 10. MIPv4 Tunneled Traffic sent/received.

## V. Conclusion

In this paper, we tried to address the implementation of multihomed node simulation model in interworking of WiMAX and WLAN. By modifying the OPNET original code, the multihomed node can support MIPv6 as well as MIPv4 mobility function. It is worth noting that the network selection policy is performed well by comparing the interface type obtaining from the router advertisement. The developed multihomed node model maintains the ordered list of RA message and rx interface pairs and decides which interface should be used as a default access network during handover period between WiMAX and WLAN network. Both of the simulation results of MIPv4 and MIPv6 show that the developed simulation model for the multihomed node works correctly while moving in WiMAX and WLAN networks.

In further research, the load sharing method between multi-interfaces will be considered to utilize both wireless networks.

#### References

- Mandalaparty Bhaskara Rama Murthy and Fredson Alfred Phiri, "Performance Analysis of Downward Handoff Latency in a WLAN/GPRS Interworking System", Journal of Computer Science 1 (1): 24–27, 2005, ISSN 1549–3636, Malaysia, 2005.
- [2] Kumudu S. Munasinghe and Abbas Jamalipour, "A 3GPP-IMS based approach for converging Next Generation Mobile Data Networks", 1-4244-0353-7/07 IEEE, 2007.
- [3] IEEE 802.16e-2005, IEEE standard for local and Metropolitan Area Network, February, 2005.
- [4] M. Wasserman and P. Seite, "Current Practices for Multiple-Interface Hosts", Internet Engineering Task Force, RFC 6419, ISSN 2070-1721, pages 11, November 2011.
- [5] Karl Andersson, ANM Zaheduzzaman Sarker, Christer Ahlund, "Multihomed Mobile IPv6: OPNET Simulation of Network Selection and Handover Timing in Heterogeneous Network Environments", HybriNet@Skellefte project Sweden, 2008.
- [6] Deguang Le, Xiaoming Fu, Dieter Hogrefe, "Evaluation of Mobile IPv6 Based on an OPNET Model", the 8th International Conference for Young Computer Scientists (ICYCS'05), Beijing, September 2005.
- [7] Ahlund, C., Brannstrom, R., Andersson, K. and Tjernstrom, O., "Port-based Multihomed Mobile IPv6 for Heterogeneous Networks", local computer

networks, Proceedings 2006 31st IEEE conference, pages 567–568, 2006.

- [8] S.D.Adeniji, S.Khatun, M.A.Borhan and R.S.A. Raja, "A Design Proposer on Policy Framework in IPv6 Network", Information Technology, ITSim 2008 Int'l Symposium, pages 1–6, 2008.
- [9] Xiao-lei Zhang, Ye Wang, Jang-Geun Ki and Kyu-Tea Lee, "Simlation model of a multihomed node with WiMAX and WLAN", The Institute of Webcasting, Internet and Telecommunication, Vol.10-3-15, pp.111-119, June 2010.
- [10] OPNET Simulator, http://www.opnet.com, 2012.
- [11] Yejin Sohn, Seung-Seok Kang, "Characteristic Analysis of packet-level FEC for Improving the Video Streaming Transmission over IEEE 802.11

Networks", Journal of Korean Institute of Information Technology, vol. 10, issue 2, pp.101–109, Feb., 2012.

- [12] Seog-Ku Lim, "Efficient Channel Assignment Scheme in HiperLAN/2 WLAN", Journal of the Korea Academia-Industrial cooperation Society, v.12, no.8, pp.3654-3659, Aug. 2011
- [13] C. Perkins, Ed., "IP Mobility Support for IPv4", IETF Network Working Group, RFC 3344, Aug. 2002.
- [14] D. Johnson, C. Perkins Ed. and J. Arkko, "Mobility Support in IPv6", Internet Engineering Task Force, RFC 6275, ISSN 2070–1721, July 2011.

## 장 효 뢰(준회원)



Zhang Xiaolei received B.S. degree in the automation from Beihua University, China, in 2007, and received her M.S. in Information and Communication Engineering from Kongju National University in Kongju, Korea in 2009. She is in the Ph.D. department of Information and

course in the department of Information and Communication Engineering of Kongju National University of Korea. Her main research interests include MANET, MIPv6 and Internet protocol suite.

### 기 장 근(종신회원)



- 1986년 2월 고려대학교 전자공학과졸 업
- 1988년 2월 고려대학교 전자공학과 석 사
- 1992년 2월 고려대학교 전자공학과 박 사
- •2002년 6월 ~ 2003년 6월 Univ. of Arizona 방문교수
- •2010년 8월 ~ 2011년 8월 Univ. of Arizona 방문교수
- 1992년 2월 ~ 현재 : 공주대학교 공과대학 전기전자제어공학 부 교수
- <주관심분야: 통신프로토콜, 이동통신시스템>

## 왕 야(준회원)

저자 소개



Wang ye received the B.S. in Electrical Engineering and Automation from Beihua University, China in 2003. He has been worked for 3 years in Zhuhai Wanlida Electric Co., LTD., and also received his M.S. in Information and Communication

Engineering from Kongju National University in Kongju, Korea in 2009. He is a Ph.D. student now in department of Information and Communication Engineering of Kongju National University of Korea. His main research interests include Mobile ad hoc networks, NGN mobility.

## 이 규 대(종신회원)



- 1984년 고려대 전자공학과 졸업 • 1986년 고려대 전자공학과 석사
- 1991년 고려대 전자공학과 박사
- 2001년 미 죠지아텍 교환 교수
- '2007년~2009년: 한국전자통신연구원
- 이동통신연구소 초빙연구원 • 1992년3월 ~ 현재 : 공주대 정보통신공
- 1992년3월 연재· 5구대 정보공

<주관심분야: 회로 및 시스템, 신호처리, VLC>

- 186 -