Fundamental Study on Solvent Sublation Using Salphen and Its Application for Separative Determination of Trace Ni(II), Co(II) and Cu(II) in Water Samples

Young-Sang Kim,* Gyo In,* Mi-Hyun Kim,[‡] and Jong-Moon Choi[§]

Department of Chemistry, Korea University, Jochiwon, Choongnam 339-700, Korea. *E-mail: yskim41@korea.ac.kr *KT&G Central Research Institute, Daejeon 305-805, Korea *Daejoo Electronic Materials Co., LTD., Sihwa Ind Estate 1Ra 110, Sihung 123-610, Korea *Department of Environmental Engineering, Hanzhong University, Donghae 240-150, Korea Received July 8, 2006

A solvent sublation using salphen as a ligand was studied and applied for the determination of trace Ni(II), Co(II) and Cu(II) in water samples. The fundamental study was investigated by a solvent extraction process because the solvent sublation was done by extracting the floated analytes into an organic solvent from the aqueous solution. The salphen complexes of Ni(II), Co(II) and Cu(II) ions were formed in an alkaline solution of more than pH 8 and then they were extracted into m-xylene. It was known that the each metallic ion formed 1 : 1 complex with the salphen and the logarithmic values of extraction constants for the complexes were 3.3 5.1 as an average value. Based on the preliminary study, the procedure was fixed for the separation and concentration of the analytes in samples. Various conditions such as the pH of solutions, the influence of NaClO₄, the bubbling rate and time of N₂ gas, and the type of organic solvent were optimized. The metal-salphen complexes could be extracted into m-xylene from the solution of more than pH 8, but the pH could be shifted to acidic solution of pH 6 by the addition of NaClO₄. In addition, the solvent sublation efficiency of the analytes was increased by adding NaClO₄. The recovery of 97-115% was obtained in the spiked samples in which given amounts of 0.3 mg/L Ni(II), 0.8 mg/L Co(II) and 0.04 mg/L Cu(II) were added.

Key Words : Solvent sublation, Salphen, Nickel(II), Cobalt(II), Copper(II)

Introduction

Since Jacobsen and Katsuki used salen for the epoxy formation of olefin by the catalytic reaction as a homogeneous catalyst of the Mn(II)-salen compound,^{1,2} the salen has been widely used in various organic reactions as catalysts of metal-salen complexes because of their high selectivity to the reaction. It was a Schiff's base. Many kinds of salen complexes of transition elements and aluminum were synthesized by Hitherto.³ Wang *et al.* synthesized salen and salphen as forerunners of effective catalyst for the polymerization of oligomer compounds.⁴ And Kleij *et al.* used Zn(II)-salen complex for the synthesis of high polymers.⁵

But there were not so many cases to use the salen and salphen as a chelating agent for the separation and determination of trace inorganic elements. Only two cases had been reported for the analytical uses until salen and its derivatives were used in this laboratory. At first, the salen was used as a Mn(II)-salen complex for the solvent extraction of Mn(II) from a sample solution.⁶ Trace Cu(II) was determined by a solid phase extraction with a salen derivative adsorbed on the surface of silica gel.⁷ Therefore some intensive studies have been performed on the analytical applications of salen and its derivatives in our laboratory.

As the first attempt, a solvent extraction with the salen complex was applied for the determination of trace amount of Ni(II) in sea water to evaluate the selectivity and reliability of this procedure in a complex matrix of the sample.⁸ The salen was synthesized for ourselves. And a solid phase

extraction was studied for the determination of trace Cu(II), Pb(II) and Bi(III) by using a salen-XAD resin.⁹ The salen-XAD resin was synthesized by the chemical bonding of the salen on the XAD resin. The extraction was done by a batch method and the elements adsorbed were dissolved in nitric acid solution containing Pd(III) to measure AAS absorbances. Followed the salen-XAD resin study, the salen(NEt₂)₂ was bound on the surface of silica gel 60^{TM} (MERCK) by a diazonium coupling reaction to be applied for the determination of trace Cu(II), Mn(II), Pb(II) and Zn(II) by the solid phase extraction.¹⁰ The analytes were dissolved from the silica gel for the AAS measurement. In addition, five kinds of salen derivatives were synthesized to evaluate their applicability for the analytical purpose.

In this work, the use of salphen {N,N'-Bis(salicylidene)phenylenediamine} was investigated for the solvent sublation to separate and concentrate some trace elements for the determination. The salphen was another type of salen derivative. Unlike the ethylenediamine of salen, salphen included a phenylenediamine as a backbone. The salphen was synthesized and used to form metal-salphen complexes for the extraction of metal ions into a solvent.

The solvent sublation was a combined technique of a flotation and a solvent extraction. The salphen complexes were floated by bubbling gas and the floated complexes were extracted into a light solvent on the surface of original sample solution.¹¹ The sublation had a good advantage to pre-concentrate analytes with a big ratio from large volume sample to a small volume of solvent. Besides, some

necessary fundamental studies were done for the effective sublation of elements by the solvent extraction to optimize sublation conditions. And the recovery test was performed to evaluate the applicability to practical analysis of real samples.

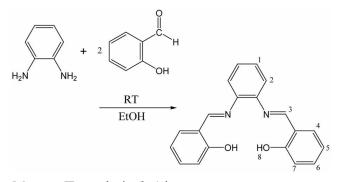
Experimental Section

Reagents and instruments. Analytical grade of reagents were used without further purification and a deionized water was made by the purification of distilled water with MILLI- Q^{TM} water system of Millipore company. All solvents used were of HPLC grade. The salphen was dissolved in DMF.

The structure of the salphen synthesized was identified with 300 MHz [']H NMR spectrometer of Varian OXFORD mecury 300. Atomic absorption spectrophotometer of Perkin-Elmer, Model 2380, was used to measure the absorbance of analytes.

Synthesis of salphen. After dissolving one mole of phenylenediamine (Baker, USA) in 150 mL of ethyl alcohol at room temperature, two mole of salicylaldehyde (Aldrich, USA) was added into the solution, stirring with a magnetic stirrer slowly. The yellow crystal of salphen was obtained 8 hours later and the crystal was purified by the re-crystallization of it in the cold solvent of ethyl alcohol and *n*-hexane. The salphen was identified by NMR spectrum as shown in Table 1. The synthetic procedure was shown as Scheme 1.

Extraction constants of metal-salphens. After one liter of deionized water was taken in an erlenmeyer flask, one mole of NaCl was added to control the sample matrix and the pH was adjusted to 8 with KH₂PO₄/NaOH buffer solution. A series of 25 mL solution were taken in separatory funnels and the 20 mg/L standard solutions of Ni(II), Co(II) and Cu(II) were added in each solution. The salphen solution in DMF was added to the separatory funnels, increasing the concentration. In this case, the salphen was a limiting reagent to form metal complexes. After 25 mL of *m*-xylene was added to each funnel, the funnels were shaken for 30 minutes with a mechanical shaker to partition the complex to



Scheme 1. The synthesis of salphen.

Table 1. ¹H NMR spectrum of synthesized salphen in CDCl₃ solvent

				-	
Peak	1 (CH ₂)	2 (CH ₂)	3 (CH)	4-7 (CH ₂)	8 (OH)
	$\delta 6.890$	δ 7.042	<i>S</i> 8.643	δ 7.230	δ 11.019
	6.914	7.069		~7.404	
	6.938				

the solvent. The extracted complexes were back-extracted into 25 mL of 3 mol/L nitric acid solution to measure the absorbance of elements. From the concentration of the analytes measured in the nitric acid solution, the concentration of each element extracted was calculated as a concentration in the original aqueous solution. And the concentration remained in the original solution was obtained by subtracting the calculated value from the initially given concentration. Then, the distribution ratios, the extraction constants and the composition of complexes were calculated by using the corresponding equations.

Determination of elements by a solvent sublation. After 1.0 L of sample solution was taken in an erlenmeyer flask, a given amount of NaCl was added to this solution to control the solution matrix at 0.1 mol/L NaCl. And 28 mL of 0.2 mol/L NaClO₄ solution was added and the pH was adjusted at 8 by adding KH₂PO₄/NaOH buffer solution. A 30 mL of 0.2% salphen in DMF was added and the solution was stirred for 30 minutes. All solution was transferred into a flotation cell of 1 L and 20 mL of *m*-xylene was added on the surface of the solution. And nitrogen gas was bubbled for 20 minutes at the rate of 100 mL/min. A proper volume of the *m*-xylene solvent was taken by a pipette for the measurement of AAS absorbance. A series of standard solutions including several gradient concentrations of analytes were treated with the same procedure as the sample to make a calibration curve.

For the recovery test, given volume of analyte solutions were spiked to 1.000 mL sample solution to make the concentrations of 0.3, 0.8 and 0.04 mg/L for Ni(II), Co(II) and Cu(II), respectively. These solutions were also treated with the same procedure as sample.

Results and Discussion

Extraction constants of metal-salphen complexes. The extraction mechanism and extraction equilibrium constant was necessary to be examined for the metal-salphen complexes because the efficiency of solvent sublation was strongly influenced by the solvent extraction. And such basic studies might be helpful to understand the stoichiometry for the formation of metal complexes with the salphen.

On the other hand, the basic studies such as a mechanism, a mathematical treatment and so on have been performed for the solvent sublation. Valsaraj *et al.* had studied the procedure of the solvent sublation in several papers.^{11,12} The solvent sublation technique of a batch method was used to remove chlorinated pesticides from environmental aqueous samples in 1986. The procedure was examined to develop an efficient removal of the pesticides in the work.¹¹ And the separation and determination of pentachlorophenol (PCP), one kind of environmental hormone, was done using the solvent sublation technique by them in 1991.¹² The PCP was bound with a surfactant of hexadecyltrimethylammonium bromide(HTMAB) in a basic range of pH 8-9 to form a neutral compound. The bond was dependent on the ionic character of PCP. Besides, Yujuan *et al.* looked into mathe-

Study on Solvent Sublation Using Salphen and Its Application

matical mechanism minutely for the solvent sublation of some materials by using surfactants of cetylpyridinium chloride (CPC) and dodecylbenzenesulfonic (LDBS) acid.¹³ In this study, a synergistic effect was shown on the sublation of environmental materials by the use of the surfactants.

In this work, the solvent sublation was utilized to concentrate trace amount of ion in a small volume of solvent from the large volume sample solution. For this sublation, we can derive some equations from the extraction mechanism of metal-salphen complexes.¹⁴ The procedure was done to be applied in other case of sublation in this laboratory.

At first, the salphen was dissociated in a basic solution as following:

$$H_2 salphen = 2H^1 + salphen^{2-}$$
(1)

The dissociated salphen²⁻ ion formed a complex with divalent metal ions.

$$aM^{2^+} + b(salphen^{2^-}) = c(M - salphen)$$
(2)

The metal-complex could be extracted into *m*-xylene.

$$c(M-salphen) = c(M-salphen)_{erg}$$
(3)

Therefore, the total equation could be expressed as a chemical equation (4).

$$aM^{2^{\dagger}} + b(salphen^{2^{-}}) = c(M - salphen)_{org}$$
(4)

In these equations, the subscript of aq which meant an aqueous solution was not used. The subscript org was an organic layer. In order to obtain stoichiometric values of a, b and c in the equations, the complexes were extracted at the constant concentration of metal ions by increasing the concentration of salphen under given conditions. The concentrations of metal ions extracted were calculated from the AAS absorbance data. The extracted metallic concentration was increased with the increase of salphen with a normal proportionality. That is, the slope was nearly 1. The slope of 1 meant 1 : 1 complexes of metal ions and salphen. Therefore, the equation (4) could be expressed as equation (5).

$$M^{2^{+}} + salphen^{2^{-}} = (M - salphen)_{org}$$
(5)

The extraction constant (K_{ex}) of metal-salphen was calculated with an equation (6). The distribution coefficient (D) was the ratio of the total concentration of extracted metal ion as a salphen complex to the total concentration of remained metal ion.

Bull. Korean Chem. Soc. 2006, Vol. 27, No. 11 1759

$$K_{ex} = \frac{[M-salphen]_{org}}{[M^{2^-}] \cdot [salphen^{2^-}]} = \frac{D}{[salphen^{2^-}]}$$
(6)

In this equation, D was given as an equation (7).

$$D = \frac{[M-salphen]_{org}}{[M^{2^-}]}$$
(7)

The logarithmic value ($\log K_{ex}$) of the extraction constants was 3.27-5.07 as shown in Table 2. From these large values, it could be known that three kinds of analytes were quantitatively sublated into *m*-xylene from the aqueous sample.

Effect of pH on solvent sublation efficiency. A stable complex of metal-salphen should be formed for the effective solvent sublation of it. But the formation of the complex was strongly influenced by solution pH because the salphen was a weak dibasic acid as shown above. Conclusively the sublation of metal-salphen was significantly dependent upon the pH.

Therefore, the extraction efficiency of salphen complexes of Ni(II), Co(II) and Cu(II) was investigated by the solvent sublation technique changing the pH of aqueous solution from 4 to 10. The buffer solution was added to 1 L of the aqueous solution to control the solution pH. Three kinds of ions were presented at the concentration of 20 mg/L. And these solutions were treated with the given procedure in experimental section. The absorbances of metals extracted in 20 mL of *m*-xylene were measured by flame AAS.

As shown in Figure 1, the maximum plateau of the absorbance for three elements appeared in the basic solution of more than pH 8. The phenomena could be explained with fact that -OH functional groups in the salicylaldehyde binding on both side of imine was easily dissociated to $-O^-$ in such basic solution to form the coordination bond with metal ions.¹² The coordination bond could occur by the large ability of electron pair donation to metal ions.¹⁵

Flotation ability according to the type of surfactant. In general, a surfactant can help the flotation of some precipitates or complex ions by making their surface or interface hydrophobic from hydrophilic property to be partitioned into an organic solvent from the aqueous solution.¹⁶ That is, the materials make a bond with the hydrophilic site of the surfactant in order to be hydrophobic. Therefore the hydrophobic materials are easily separated from an aqueous solution to be floated on the surface by a gas bubbling. And the surfactants are divided to three kinds of cationic, anionic

Table 2. Solvent extraction data and extraction constants at equilibrium

	[salphen]	log K _{ex}		[salphen]	log K _{ex}		[salphen]	log K _{ex}
Ni(II)	1.9×10^{-5}	3.65	Co(II)	1.17×10^{-5}	3.86	Cu(II)	4.33×10^{-6}	5.49
	4.09×10^{-5}	3.37		2.11×10^{-5}	3.75		8.21×10^{-6}	5.36
	5.55×10^{-5}	3.28		2.52×10^{-5}	3.65		1.17×10^{-5}	5.23
	6.85×10^{-5}	3.21		3.19×10^{-5}	3.58		1.43×10^{-5}	4.97
	8.96×10^{-5}	3.16		3.66×10^{-5}	3.51		1.73×10^{-5}	4.89
	1.02×10^{-4}	3.11		4.12×10^{-5}	3.46		2.01×10^{-5}	4.83
	1.22×10^{-4}	3.07		4.73×10^{-5}	3.41		2.15×10^{-5}	4.73
				5.46×10^{-5}	3.37			

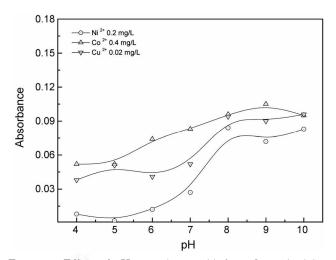


Figure 1. Effect of pH on solvent sublation of metal-salphen complexes into m-xylene.

and neutral ones. The complexes can be associated with the surfactant depending on the polarity of them to make a neutral or weak polar materials.¹⁷

In this work, the effect of surfactants on the sublation efficiency of metal-salphen complexes was investigated by using cetyltrimethylammonium bromide (CTAB) and cetylpyridine chloride (CPC) as cationic ones, sodium lauryl sulphate (SLS) as a anionic, and Triton X-100 as a neutral (Fig. 2). Unexpectedly, the low sublation efficiency was obtained for most of analytes compared to the case without the surfactant. The reason of low efficiency could be considered that there was the formation of neutral metal-salphen complexes as well as the insolubility of surfactants in mxylene. But even the cause could not be explained, only copper-salphen complex under the addition of triton-X 100 showed much higher efficiency than other ions. Therefore any surfactants were not used because all of the complexes should be simultaneously sublated.

Function of auxiliary reagents for the synergistic sublation. In order to enhance the extraction efficiency of metal complexes, some synergistic function has been utilized by using a proper reagent.^{18,19} It was known that there were

0.12

0.09

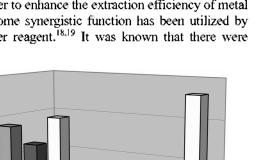
8000 SdA

0.03

0

none

CTAB



Cu

Co

TX-100 Ni

CPC

SLS

many kinds of auxiliary reagents for a solvent extraction. In this work, three kinds of salts such as NaClO₄, KSCN and tetrabutylammonium bromide (TBABr) were used to enhance the sublation efficiency of metal-salphen complexes. As shown in Figure 3, the addition of NaClO₄ provided the best efficiency for all analytes.

Such good efficiency could be explained with salting-out effect by the addition of NaClO₄. The NaClO₄ has a very strong ionic property compared to other two salts so that the anti electric constant can be decreased in an aqueous solution. In this case, 0.1 mol/L of NaCl was added to water samples for the purpose of adjustment of ionic strength so that its salting-out effect was not enough to decrease the antielectric constant. The constant was inversely proportional to the stability constant of complexes.²⁰ Therefore, NaClO₄ was selected as an auxiliary reagent.

And the concentration of NaClO4 was optimized to obtain the good effect in this solvent sublation. The extraction efficiency of the complexes was investigated by changing the concentration of the NaClO₄ which was varied up to 0.4 mol/L. A maximum plateau of the extraction was obtained at the higher concentration than 0.2 mol/L NaClO₄ solution for three elements. But the addition of much high concentration decreased the extraction efficiency because other kinds of the floated materials interfered with the flotation of metalsalphen complexes for their sublation. Therefore 0.2 mol/L of NaClO₄ was used in the sample solution. Sometimes the absorbance of the elements extracted tended to be increased somewhat by the addition of NaClO₄ in the case of Co(II) and Cu(II).

And the range of optimum pH was also shifted to an acidic range by the addition of NaClO₄ as shown in Figure 4. That is, the maximum plateau of the absorbance was started from pH 6. This change could be explained by this fact that NaClO₄ could suppress the dissociation of salphen to phenylenediamine and salicylaldehyde even in a weak acidic solution. And compared to salen, it could be known that the selectivity and stability of metal complexes were increased in a weak acidic range because of the presence of phenyl group in salphen.

Sublation ability depending upon the type of solvent. There are several limits in the selection of solvent for a

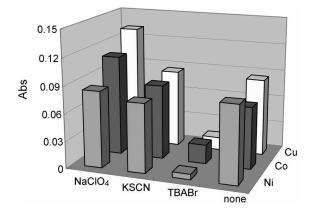


Figure 3. Extraction efficiency of metal-salphen complexes according to the type of salt.

Study on Solvent Sublation Using Salphen and Its Application

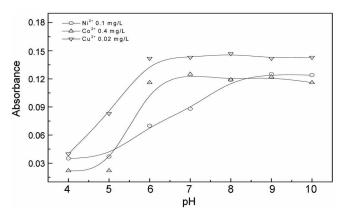


Figure 4. The effect of pH on solvent sublation of metal-salphen complexes into *m*-xylene in presence of NaClO₄.

solvent sublation.^{20,21} The solvent must have a good affinity to the complexes for the efficient partition of them to a solvent and has to be lighter than an aqueous solution because the complexes have to be floated upward by a gas bubbling. And it should have a low volatility to prevent the big variation of the volume for the bubbling duration. In addition, the solvent should not provide a significant background in the absorbance measurement of flame-AAS.

Several solvents such as *m*-xylene, methyl isobutyl ketone (MIBK) and *n*-hexane were studied for the effective sublation of metal-salphen complexes. These solvent were water immiscible and lighter than water. As shown Figure 5, Ni(II)-salphen was efficiently extracted into *n*-hexane and Co(II) complex was extracted into MIBK well. But *m*xylene was used as a solvent in this case because it could sublate three kinds of analyte ions simultaneously. Such effective extraction was explained with a structural similarity by the presence of aromatic ring between salphen and *m*-xylene. The Ni(II)-salphen complex extracted into *m*xylene could be confirmed by the appearance of its own color of reddish brown in the solvent.

Bubbling velocity and time of nitrogen gas. As described previously, the solvent sublation was a combined method of flotation and solvent extraction. Firstly, a proper form of metal-salphen complex should be floated from a bulk solution to the surface of the solution and the complex was extracted into a solvent. The flotation was a very important step for the sublation of the complex. A nitrogen gas was

0.12

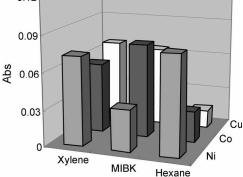


Figure 5. The effect of organic solvent type on the sublation efficiencies of analytes under given optimum conditions.

widely and frequently bubbled to float the complexes because the gas was inert and cost-effective.

And the size of the bubbles was so small that the interface between the gas and solution should be large for the effective flotation. The bubbling rate must to be adjusted to obtain a proper size of the bubbles and the bubbling time was also important to float and keep the complexes on the surface.²² In this experiment, the highest sublation efficiency could be obtained for three elements by bubbling of the N₂ gas for 20 minutes at the rate of 100 mL/min. If the bubbling time were much longer, the bubble size increased and the floated complexes were redistributed into the bulk solution, resulting in low sublation efficiency.²³

Interference of concomitant ions in the analysis of real samples. Usually there are kinds of elements in water samples, especially at high content in sea water. Such concomitant ions can interfere with the solvent sublation of these three kinds of trace elements.¹⁵ In some case, the concomitant ions can interfere with the salphen complex formation of analyte ions by the formation of their more stable complexes, as a result, their complexes can be co-extracted with analyte complexes so that much more ligand such as salphen is necessary for the complete extraction of analytes.

In this work, the interferences of concomitant ions were investigated by adding the ions to the solution of given concentration of Ni(II), Co(II) and Cu(II) up to twice of their average concentration in sea water. As shown Table 3, the absorbance of three analyte elements extracted were

Table 3. Concentration of the major and minor ions in sea water and their tolerance limits

Elements	Concentration in sea water*	Te	olerance limit (mg/L	Some probable dissolved	
	(mg/L)	Ni (II)	Co (II)	Cu (II)	species
Sodium	$1.08 - 10^4$	-	_	_	Na
Potassium	3.80 10 ²	-	-	-	K ⁻
Magnesium	1.29 × 10 ³	-	-	-	Mg²⁻
Iron	$2 imes 10^3$	_	_	_	Fe(OH)-
Chromium	3×10^{-4}	_	_	_	Cr(OH) ₃
Zinc	5.0×10^{-4}	0.5	1.0	0.5	ZnOH
Manganese	$2.0 - 10^{-4}$	1.0	0.5	0.5	Mn ²
Calcium	4.12×10^{2}	$4.0 imes 10^3$	$4.0 imes 10^3$	$4.0 imes 10^{3}$	Ca ²

^{*}Douglas A. Segar, "Introduction to OCEAN SCIENCES", Wadsworth, Belmont, USA, 1998.

and recoveries of the three elements in water samples									
Ni(II) Co(II)				Cu(II)					
Found	Recovered	Added	Found	Recovered	Added	Found	Recovered		

Table 4. Analytical results

	Ni(II)			Co(II)			Cu(II)		
Sample	Added (mg/L)	Found (mg/L)	Recovered (%)	Added (mg/L)	Found (mg/L)	Recovered (%)	Added (mg/L)	Found (mg/L)	Recovered (%)
Tap-Water	0 0.300		101.7%	0 0.800	_ 0.787	98.32%	0 0.040	0.009 0.056	115.5%
Sea-Water	0 0.300	_ 0.294	97.9%	0 0.800	0.772	96.6%	0 0.040	0.046	114.5%

*Number of analysis, n = 5. *-: Not detected

decreased at the coexistence of more than 0.5 mg/L Zn(II) and Mn(II) and more than 4.0×10^3 mg/L Ca(II) in the solution. But the interferences of Zn(II), Mn(II), Ca(II) and other ions could be ignored in this experiment because their concentration was less than the tolerance limits.

Application of given procedure to real sample analysis. The sublation procedure optimized previously was applied to real samples of laboratory tap water and sea water to evaluate the applicability. Two kinds of water samples were filtered to remove the floated insoluble materials and 10 mL of concentrated nitric acid was added to 10 L samples to prevent the coagulation of some materials. After 1.0 L of each sample was taken in an Erlenmeyer flask, the sample was processed with the optimized procedure.

Besides, two kinds of standard solutions were prepared by adding a series of concentrations of the analytes into a deionized water for the analysis of tap water and into the synthesized sea water for sea water analysis. And the standard solutions were treated with the same procedure as samples.

Calibration curves plotted were linear at R² values of more than 0.99. Only copper was detected in the tap water and other elements were not detected in both of water samples as shown Table 4. The copper was able to be detected with an excellent sensitivity by flame AAS compared to other two elements.

A recovery test was performed to evaluate the reliability of given method here. The analytes were added to 1.0 L of real samples to be 0.3, 0.8 and 0.04 mg/L for nickel, cobalt and copper respectively and the spiked samples were analysed by given solvent sublation procedure. The recoveries of 97-115% were obtained. From the favorable recoveries, the given method could be known to obtain the reliable analytical results in such samples.

Conclusion

The salphen could be used as an organic chelating agent to form stable metal-complexes for the determination of trace Ni(II), Co(II) and Cu(II) in water samples by a solvent sublation technique. The complexes were formed in weak basic solution, but the pH range could be shifted to more acidic from pH 8 to 6 by the addition of proper concentration of NaClO₄. The salphen could form 1 : 1 complexes with these ions and the complexes were relatively stable with a large stability constant of log K between 3.27 and 5.07. The metalsalphen complexes could be solvent-sublated without any surfactants and the sublation efficiency could be increased

by adding NaClO₄. The floated complexes were extracted into m-xylene on the surface. It was confirmed that the concomitant elements in real samples didn't interfere with the sublation up to twice of their average concentrations in sea water. And the recovery of 97-115% obtained from the spiked samples could make the proposed method reliable for the analysis of these kinds of samples.

References

- 1. Jacobsen, E. N.; Zhang, W.; Guler, M. L. J. Am. Chem. Soc. 1991, II3, 6703.
- 2. Jacobsen, E. N.; Zhang, W.; Muci, M. L.; Ecker, J. R.; Deng, L. J. Am. Chem. Soc. 1991, 113, 7063.
- 3. Leung, W. H.; Chan, E. Y. Y.; Chow, E. K. F.; Williams, I. D.; Peng, S. M. J. Chem. Soc. 1996, 1229.
- 4. Wang, M.; Zhu, H.; Huang, D.; Jin, K.; Chen, C.; Sun, L. J. Organomet. Chem. 2004, 689, 1217.
- 5. Kleij, A. W.; Kuil, M.; Lutz, M.; Tookd, D. M.; Spek, A. L.; Kamer, P. C. J.; Leeiwen, P. W. N. M.; Reek, J. N. H. Inor. Chim. Acta 2006, 359, 1807.
- 6. Tantaru, G.; Dorneanu, V.; Stan, M. J. Pharm. Biomed. Anal. 2002, 27, 827.
- 7. Shamsipur, M.; Ghiasvand, A. R.; Sharghi, H.; Naeimi, H. Anal. Chim. Acta 2000, 408, 271.
- 8. In, G.; Choi, J. M.; Kim, Y. S. Analytical Science & Technology 2004, 17(6), 481.
- 9. Kim, Y. S.; In, G.; Han, C. W.; Choi, J. M. Microchem. J. 2005, 80, 151.
- 10. Kim, Y. S.; In, G.; Kim, E. J.; Kim, M. H.; Choi, J. M. Bull. Korean Chem. Soc. 2006, 26, Accepted.
- 11. Kim, Y. S.; June, Y. J.; Choi, H. S. Bull. Korean Chem. Soc. 1998, 19.50.
- 12. Valsaraj, K. T.; Porter, J. L.; Liljenfeldt, D. K. Wat. Res. 1986, 20, 1161.
- 13. Valsaraj, K. T.; Thibodeaus, L. J. Separation Science & Technology 1991, 26(1), 37.
- 14. Lu, Y. J.; Zhu, X. H. Talanta 2002, 57, 891.
- 15. In, G, Ph.D. Dessertation, Korea University: 2004.
- 16. Lloret, F.; Mollar, M.; Faus, J.; Julve, M.; Castro, I. Inorg. Chim. Acta 1991, 189, 195.
- 17. Kim, D. H.; Chang, S. K.; Park, S. W. Anal. Sci. & Tech. 2000, 13, 27A.
- Akatsuka, K.; Nobuyama, N.; Atsuya, I. Anal. Sci. 1998, 4, 281.
- 19. Kim, Y. S.; In, G.; Chio, J. M. Bull. Korean Chem. Soc. 2000, 21, 855.
- 20. Kim, Y. S.; In, G.; Chio, J. M. Bull. Korean Chem. Soc. 2003, 24, 1495.
- 21. Anderson, R. Sample Pretreatment and Separation; Chapman, N. B., Ed.; Wiley: New York, U. K., 1987; p 305.
- 22. Kim, Y. S.; Shin, J. H.; Choi, Y. S.; Lee, W.; Lee, Y. I. Microchemical Journal 2001, 68, 99.
- 23. Lu, Y. J.; Liu, J. H.; Tang, J.; Wei, B.; Zhang, X. L. J. Colloid Interface Sci. 2005, 283, 278.