GPScreen<sup>™</sup>을 이용한 천연 항암물질인 plumbagin의 약물 작용점 연구; 분열 효모인 *S. pombe* 유전체 이종 결손 변이 라이브러리에서의 약물에 의한 haploinsufficiency를 이용한 약물 작용점 규명을 위한 혁신 기술.

㈜바이오니아, 유전자 신약사업부, S. pombe 연구팀 이주희, 연지현, 윤평오, 노휘재, 박한오, 김동명\*

Drug Target Identification of a natural anticancer agent plumbagin using GPScreen<sup>™</sup>; An innovative Technology for Drug Target Discovery using Drug-induced haploinsufficiency in *S. pombe* Genome-wide Heterozygous Deletion Mutant Library

S. pombe Research Team, Gene-to-Drug Division, Bioneer Corporation Ju-Hee Lee, Ji-Hyun Yeon, Pyoung-Oh Yoon, Whijae Roh, Han-Oh Park and Dong-Myung Kim\*

#### 실험목적 (Objectives)

Drug-induced haploinsufficiency(DIH) in yeast is a valuable tool for identification of drug target and its mode-of-action. In this study, we have tried to identify its detailed molecular target of a natural anticancer agent plumbagin using an innovative DIH-based drug target screening system  $GPScreen^{TM}$ .

### 재료 및 방법 (Materials and Methods)

- 실험재료
- Bioneer's unique S. pombe Genome-wide deletion mutant library
- Plumbagin was purchased from Sigma.
- 실험방법

S. pombe wild-type or mutant cells were cultured in YES media and plumbagin was treated to cells in 96-well plates and incubated for 14 h and DIH was measured using GPScreen at 600 nm in microplate reader in the presence of plumbagin.

#### 실험결과 (Results)

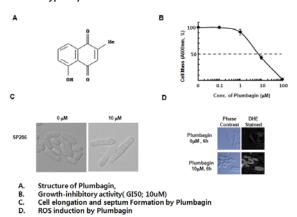
Plumbagin induced a potent anti-proliferative activity and the cell elongation and septum formation. Interestingly, DIH was found in *its3*-deleted mutant, suggesting that *its3* might be a molecular target of the agent. In mode of actions, plumbagin induced a significant increase of ROS and pretreatment of an ROS scavenger NAC protected the growth inhibition by plumbagin, suggesting that ROS might be a critical mediator for the cytotoxicity. Plumbagin also induced DIH in TOR2-deleted mutant. Plumbagin in decreased PI-5 kinase-1B mRNA in human cancer cells, which is a human ortholog of *its3*. These results show that PI-5 kinase-1B is another molecular target of plumbagin and GPScreen<sup>TM</sup> drug target screening system is a valuable tool for identification of both the drug target and mode-of-action of drug candidates.

-----

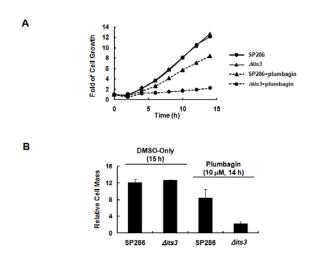
Corresponding author : 김동명 E-mail :dmkima@bioneer.co.kr Tel : +82-42-930-8694

### \* 시험성적

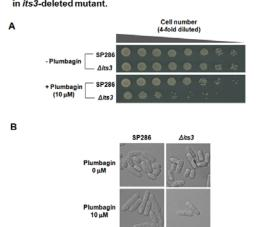
## I. Plumbagin induced a potent growth inhibition and ROS in wild type *S. pombe*.



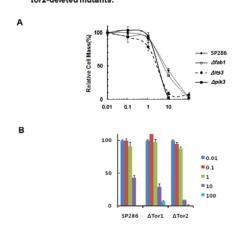
## II. The growth inhibition by plumbagin was dramatically increased in its3-deleted mutant.




## III. The growth inhibition by plumbagin was dramatically increased in its3-deleted mutant.



## IV. Drug-induced Haploinsufficiency was also occurred in PI-3 kinase & tor2-deleted mutants.



#### V. Human orthologs of S. pombe its3; PI-5 kinases



# VI. Down-regulation of PI5K-1B by plumbagin in Human Breast cancer MCF-7 cells.

